NAVOIY VILOYATIDAGI KORXONA VA TASHKILOTLAR DEMOGRAFIYASI BO‘YICHA MA’LUMOT

2023- yilning 1- fevral holatiga ko‘ra
(fermer va dehqon xo‘jaliklaridan tashqari)

NAVOIY VILOYATI
UZSTAT
STATISTIKA BOSHQARMASI

Ro‘yxatdan o‘tgan korxona va tashkilotlar soni

(1- fevral holatiga ko‘ra, birlikda)

(O‘zbekiston Respublikasi Adliya Vazirligi Davlat xizmatlari markazlari ma’lumotlar bazasi asosida shakllantirildi)

Ro‘yxatdan o‘tgan korxonalar	26 608	112,1 %
Faoliyat ko‘rsatayotgan korxonalar	24 565	107,9 %
Yangi tashkil etilgan korxonalar *(2023- yilning yanvar oyida)*	277	116,4 %

Mamlakatimizdagi kabi, viloyatimizda ham qulay ishbilarmonlik muhitini yaratish va tadbirkorlikni jadal rivojlantirish borasida qator ijobiy o‘zgarishlar amalga oshirilmoqda. O‘z o‘rnida, tadbirkorlik subyektlarini davlat ro‘yxatidan o‘tkazish va hisobga qo‘yish borasida ham qonunchilikda muhim qarorlar qabul qilinib, davlat ro‘yxatidan o‘tkazish va hisobga qo‘yishni avtomatlashtirilgan tizimi bosqichma-bosqich ishlab chiqilib, amaliyotga tadbiq qilinmoqda. Bu esa, aholi hamda xorijiy investorlarning o‘z shaxsiy biznesini yo‘lga qo‘yish va rivojlantirish uchun muhim omil bo‘lib xizmat qilmoqda.

Faoliyat ko‘rsatayotgan korxona va tashkilotlar soni

(1- fevral holatiga ko‘ra, birlikda va o‘tgan yilga nisbatan o‘sish sur’ati bilan)

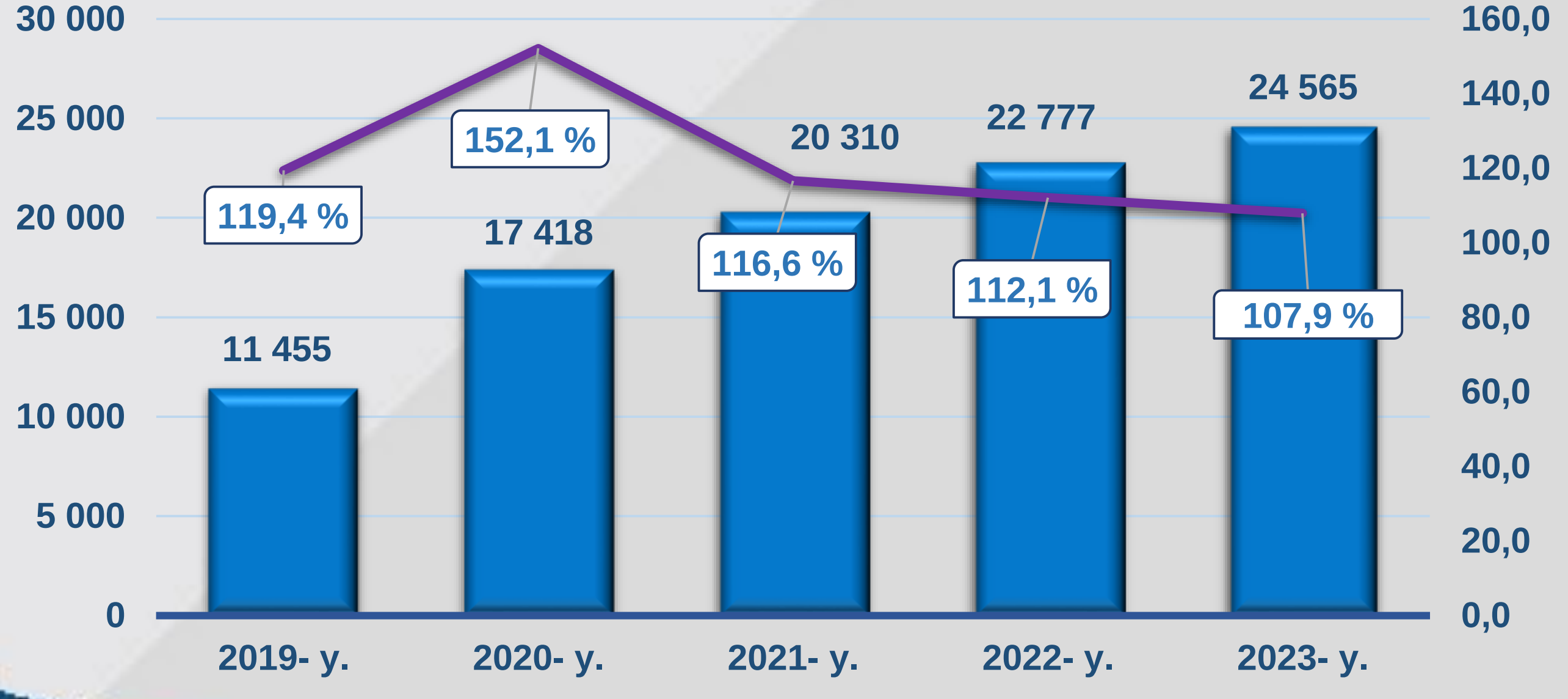

Faoliyat ko‘rsatayotgan tijorat korxonalari soni

(tashkiliy - huquqiy shakli bo‘yicha
2023- yilning 1- fevral holatiga ko‘ra, birlikda)

12 336

Mas’uliyati cheklangan jamiyat

3 983

Oilaviy korxona

47

Unitar korxona

5 807

Xususiy korxona

19

Aksiyadorlik jamiyati

161

Boshqa korxonalar

Faoliyat ko‘rsatayotgan korxona va tashkilotlar soni

(iqtisodiy faoliyat turlari bo‘yicha 1- fevral holatiga ko‘ra, birlikda)

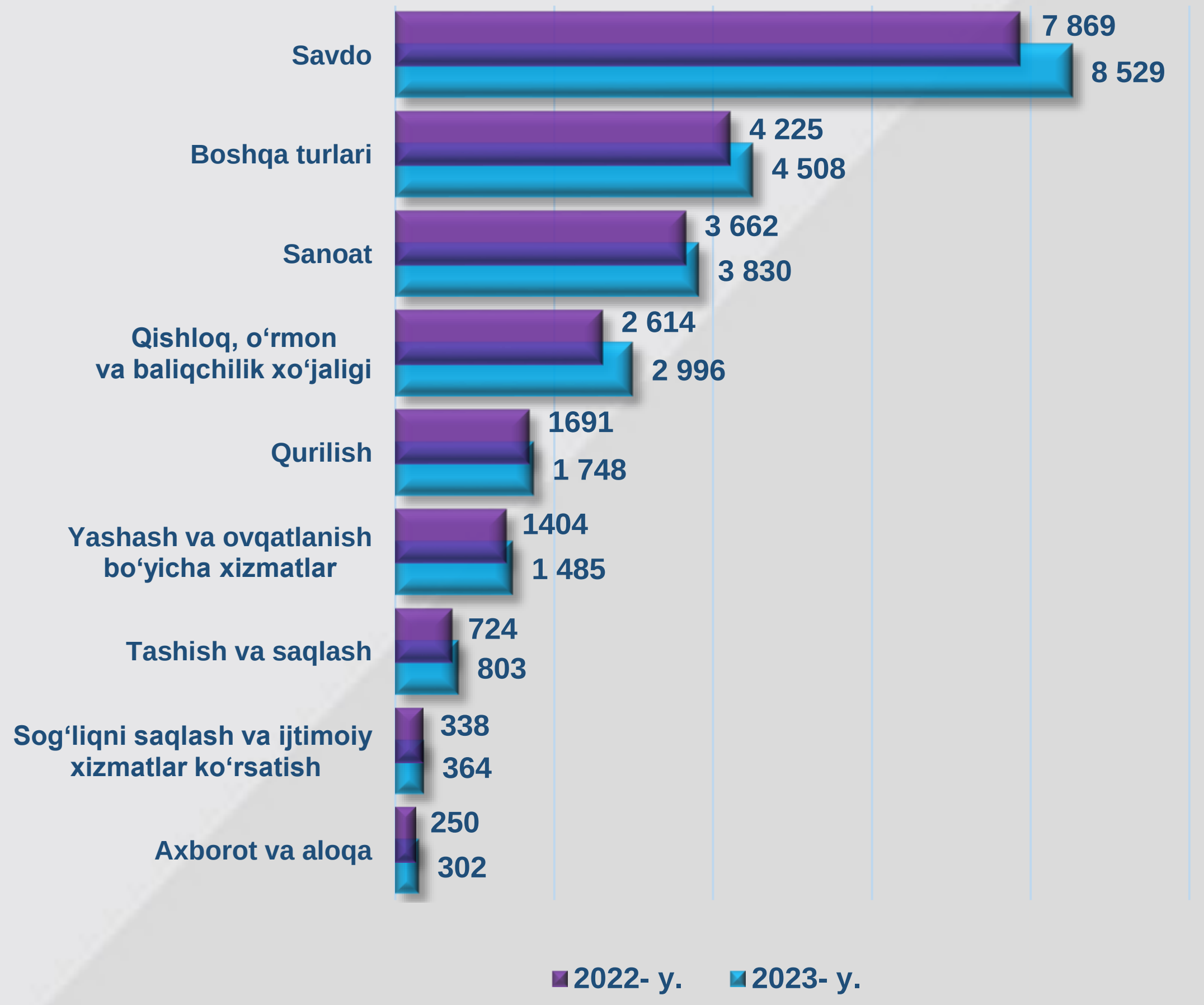

Yangi tashkil etilgan korxona va tashkilotlar soni

(iqtisodiy faoliyat turlari bo'yicha, yanvar oyida, birlikda)

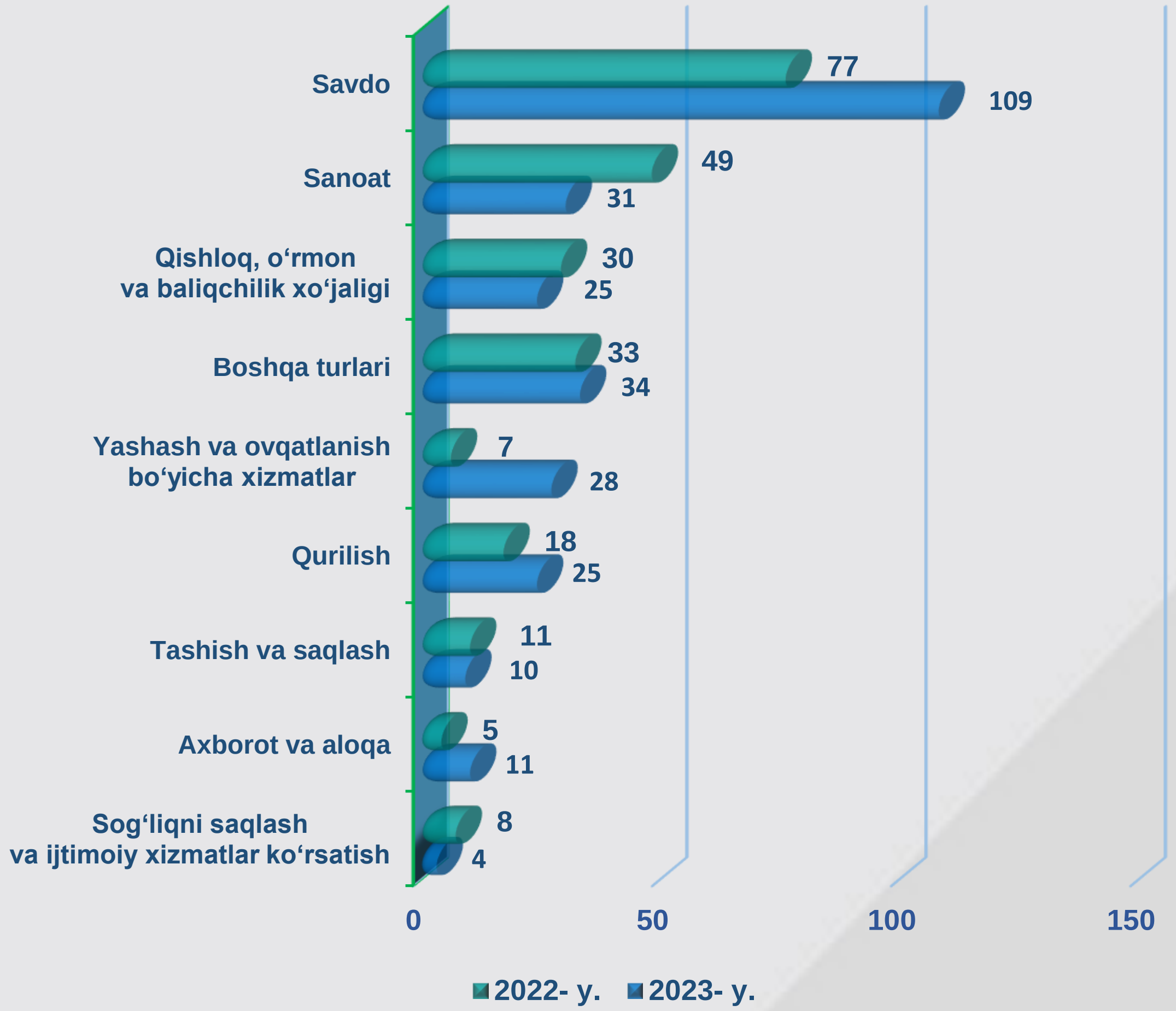

Yangi tashkil etilgan korxona va tashkilotlar soni

(yanvar oyida, birlikda)

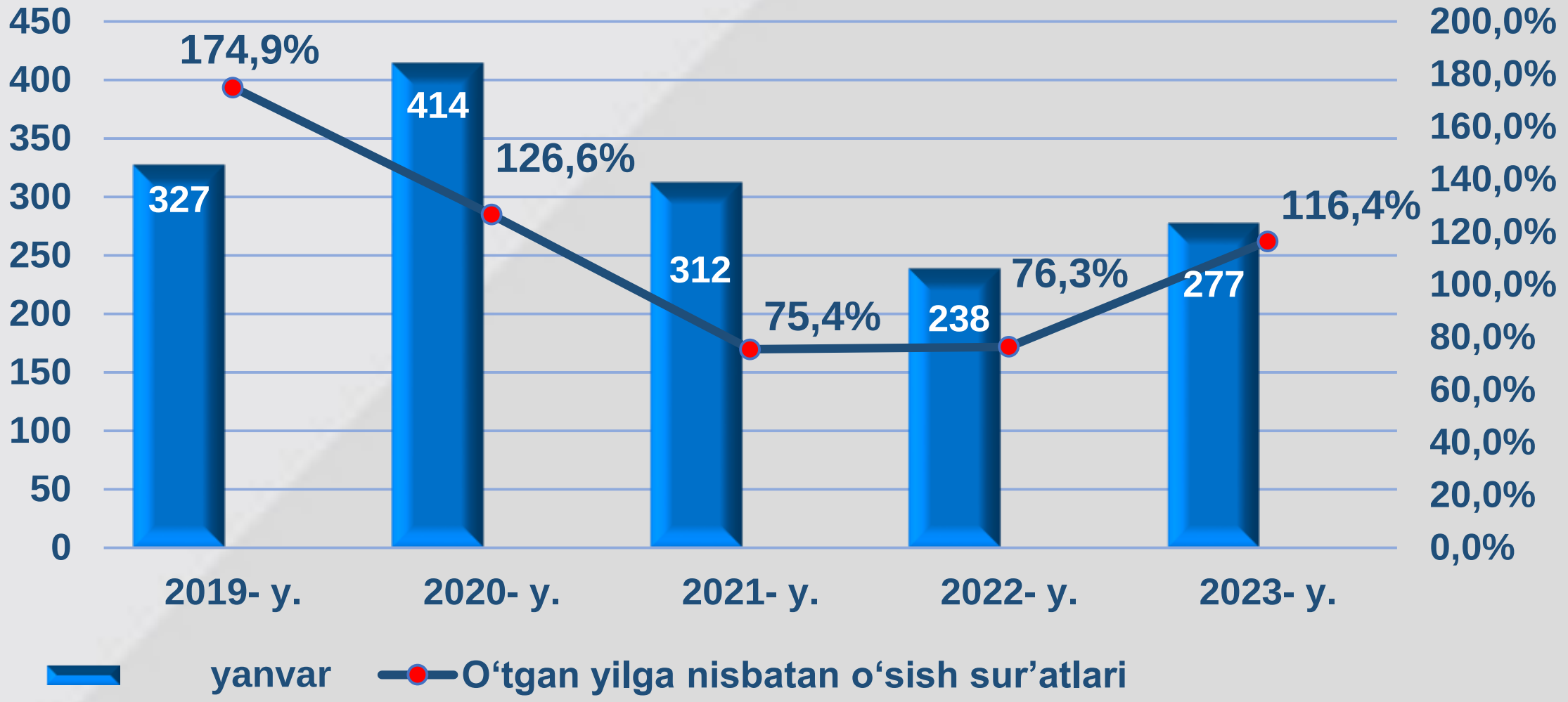

Qishloq, o‘rmon va baliqchilik xo‘jaligida faoliyat ko‘rsatayotgan korxona va tashkilotlar

(1- fevral holatiga ko‘ra, birlikda)

Jami faoliyat ko‘rsatayotgan korxona va tashkilotlarning umumiy soni o‘tgan yilning shu davriga nisbatan ***14,6 %*** *ga oshdi*

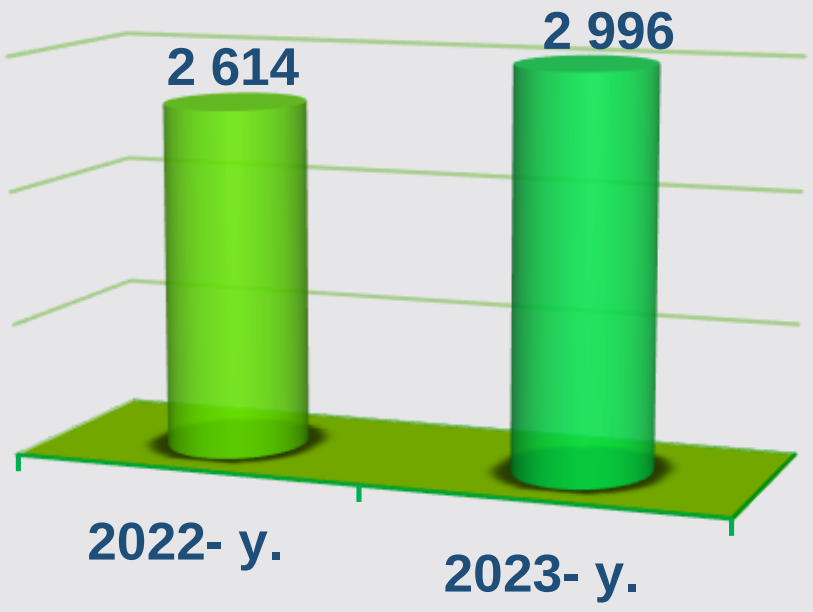

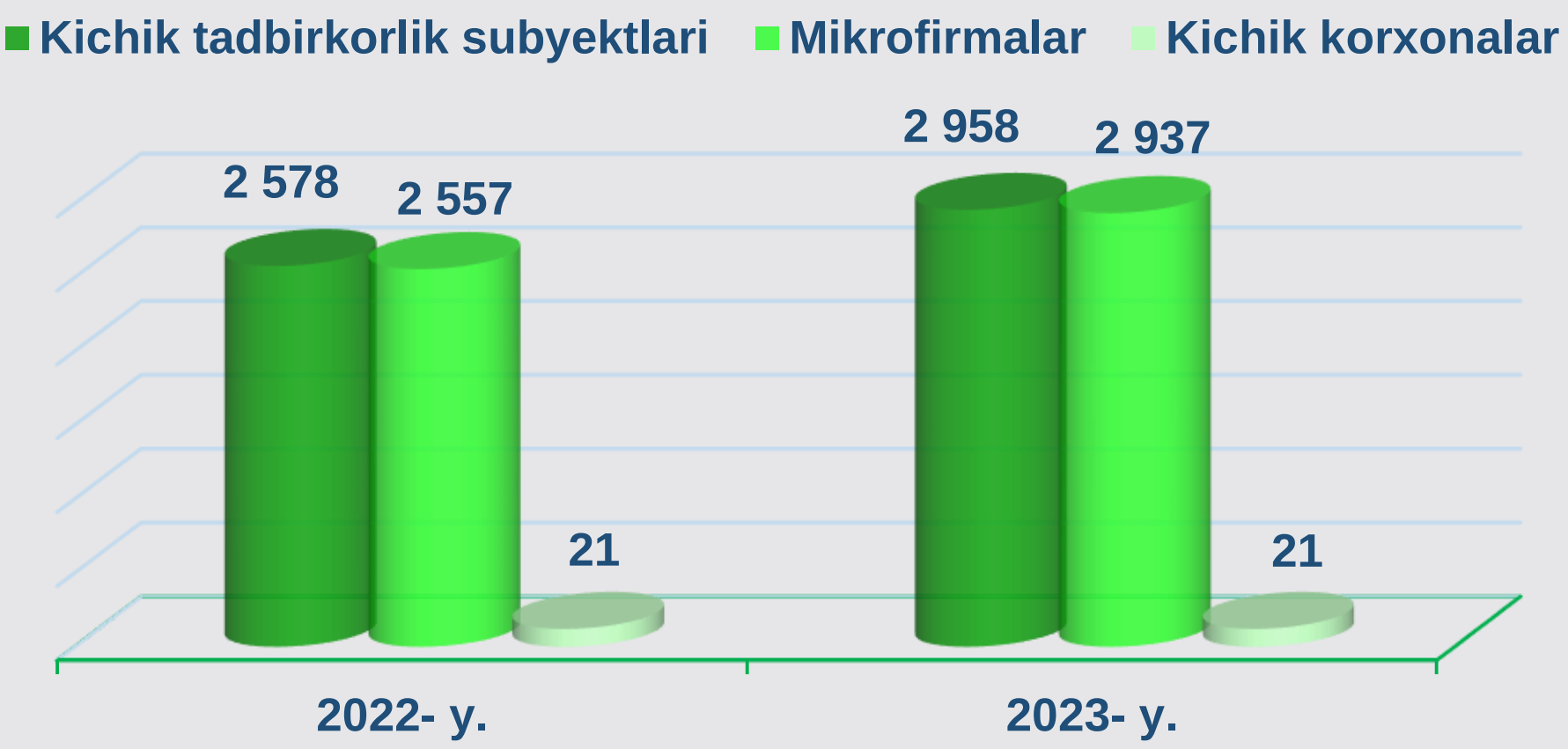

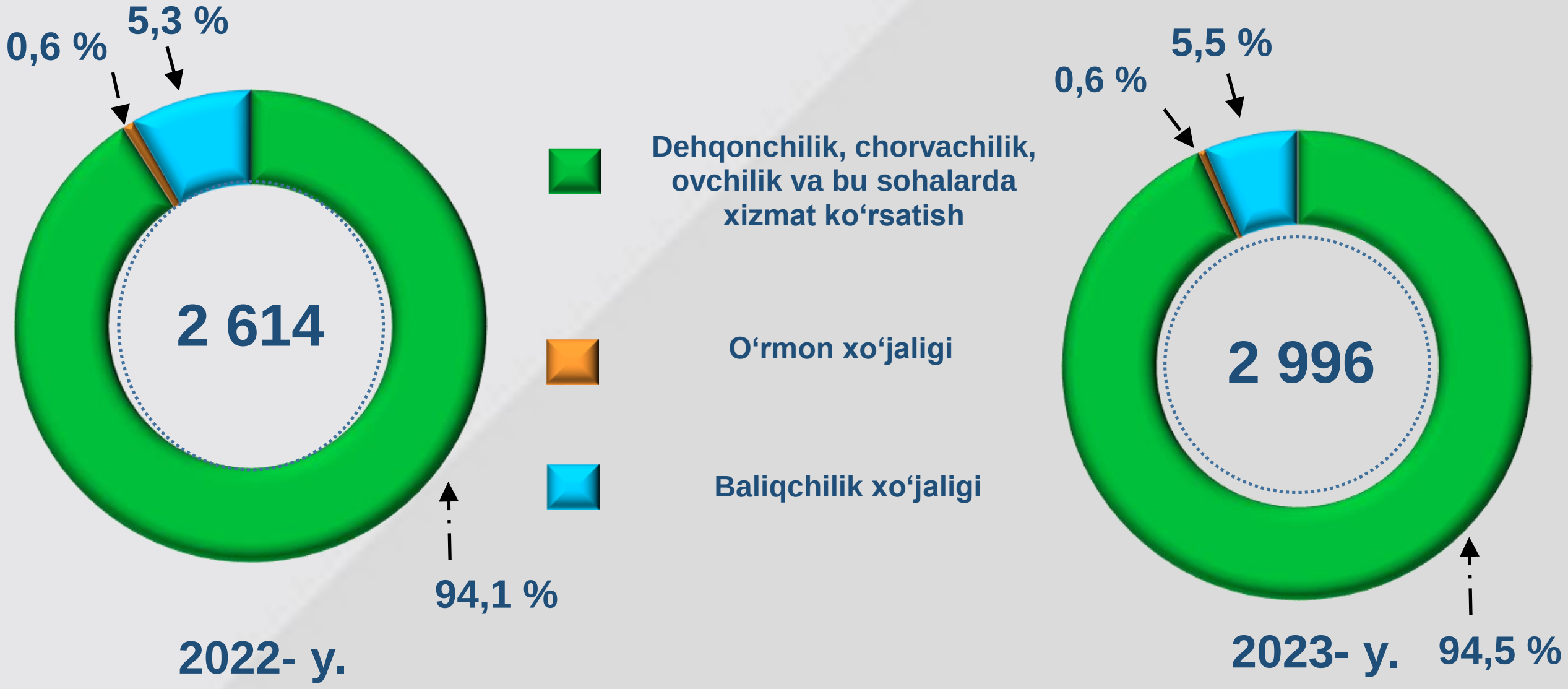

Sanoat yo‘nalishida faoliyat ko‘rsatayotgan korxona va tashkilotlar soni

(1- fevral holatiga ko‘ra, birlikda)

Jami faoliyat ko‘rsatayotgan korxona va tashkilotlarning umumiy soni o‘tgan yilning shu davriga nisbatan
4,6 % *ga oshdi*

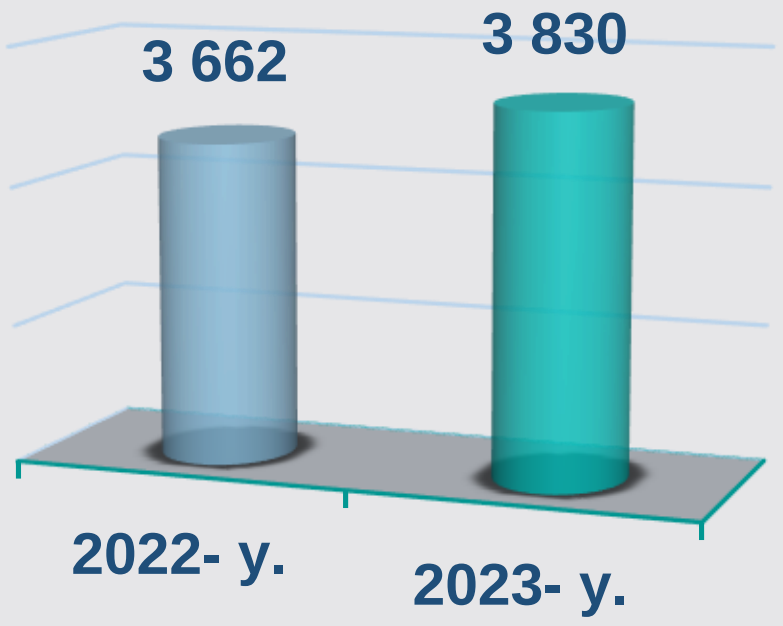

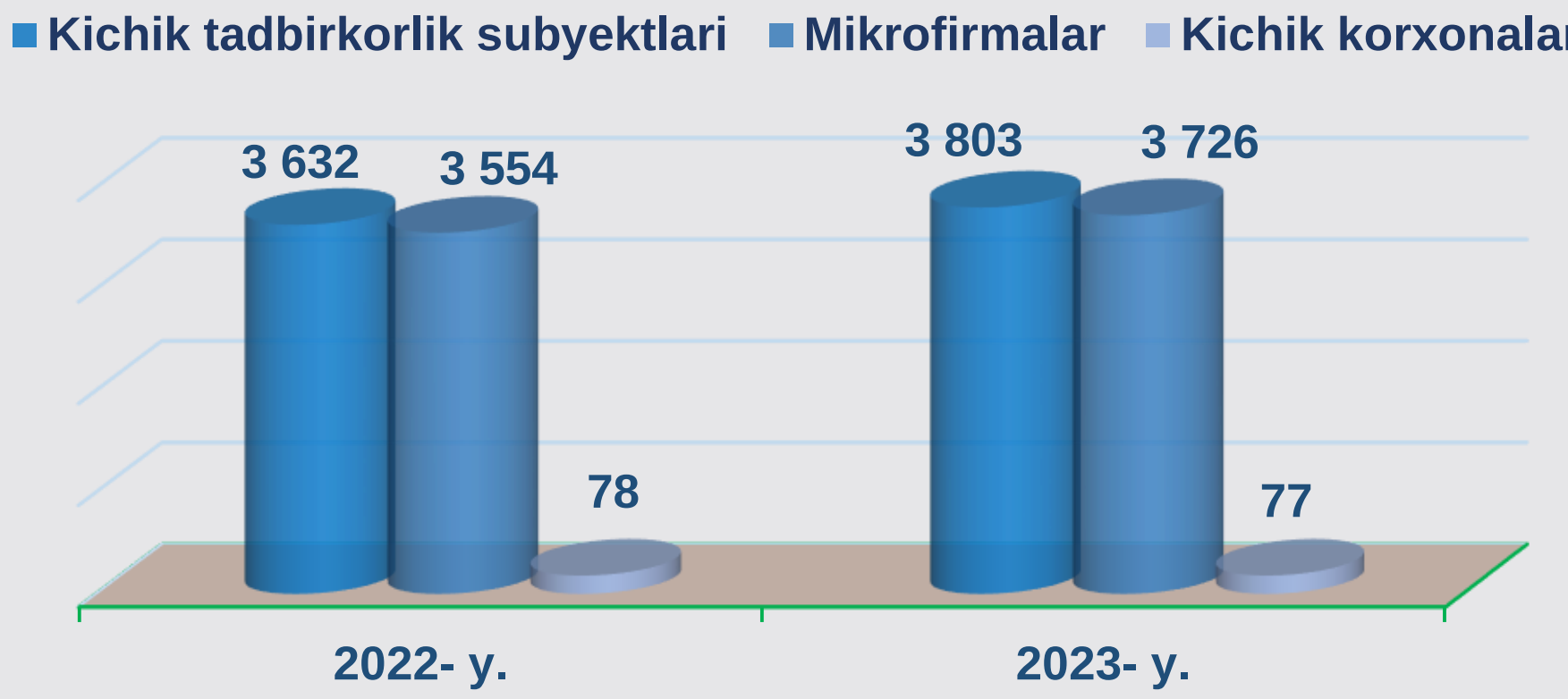

244

Tog‘-kon sanoati va ochiq konlarni ishlash

3511

Ishlab chiqarish sanoati

12

Elektr, gaz, bug‘ bilan ta’minlash va havoni konditsiyalash

63

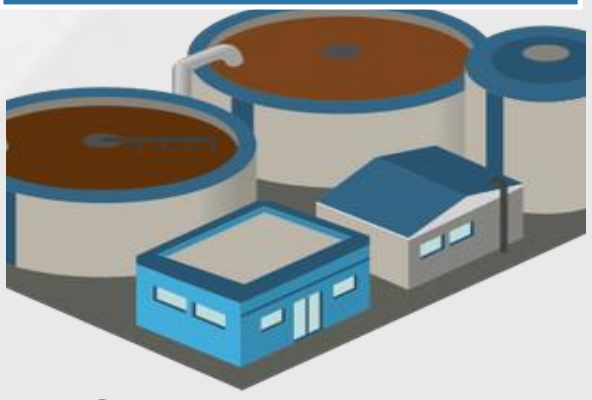

Suv bilan ta’minlash, kanalizatsiya tizimi, chiqindilarni yig‘ish va utilizatsiya qilish

2023- yilning 1- fevral holatiga ko‘ra sanoat korxonalari va tashkilotlari soni 3 830 tani tashkil etib, o‘tgan yilning mos davriga nisbatan 4,6 % ga oshdi.

Jami sanoat korxonalari va tashkilotlari ko‘payishining asosiy omili (o‘tgan yilning mos davriga nisbatan):

- tog‘ - kon sanoati va ochiq konlarni ishlash yo‘nalishida – 9,4 % ga (jami sanoatdagi ulushi 6,4 %);
- ishlab chiqarish (qayta ishlash) sanoati yo‘nalishida – 4,1 % ga (jami sanoatdagi ulushi 91,7 %);
- suv bilan ta’minlash, kanalizatsiya tizimi, chiqindilarni yig‘ish va utilizatsiya qilish yo‘nalishida – 16,7 % ga (jami sanoatdagi ulushi 1,6 %);
- elektr, gaz, bug‘ bilan ta’minlash va havoni konditsiyalash – 9,1 % ga (jami sanoatdagi ulushi 0,3 %) oshishidir.

Qurilish sohasida faoliyat ko‘rsatayotgan korxona va tashkilotlar soni

(1- fevral holatiga ko‘ra, birlikda)

Jami faoliyat ko‘rsatayotgan korxona va tashkilotlarning umumiy soni o‘tgan yilning shu davriga nisbatan **3,4 %** *ga oshdi*

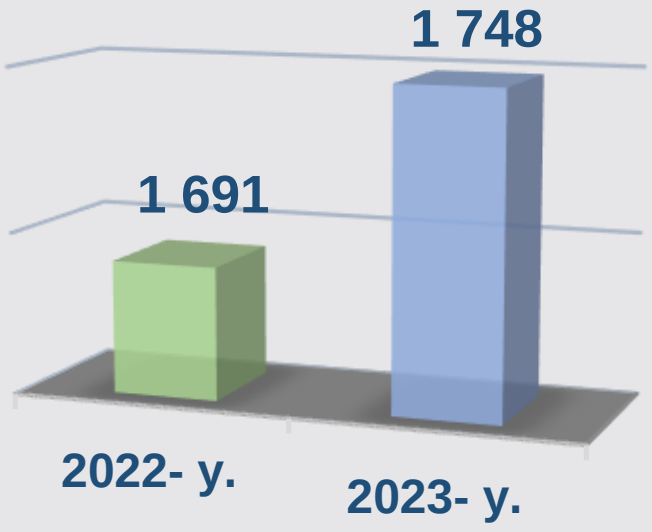

Kichik tadbirkorlik subyektlari soni

3,4 % ga oshdi

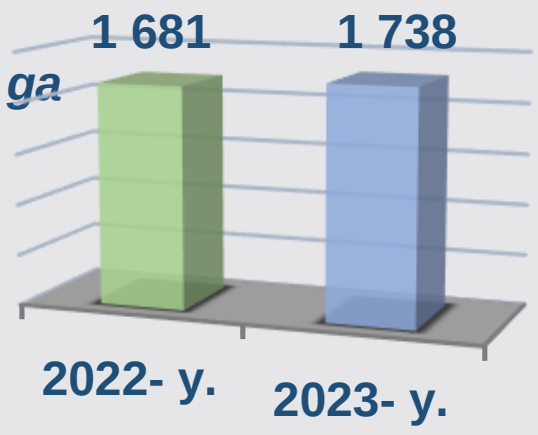

Mikrofirmalar

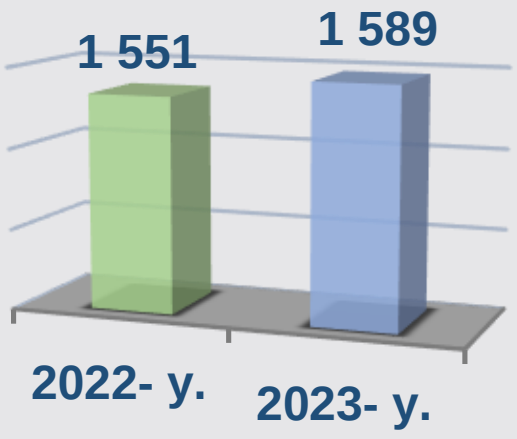

Kichik korxonalar

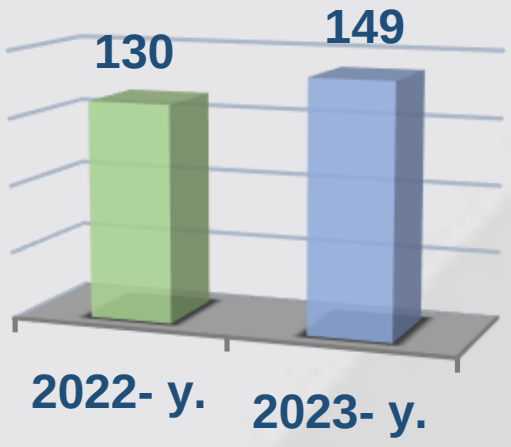

Mas’uliyati cheklangan jamiyatlar

6,1 % ga oshdi

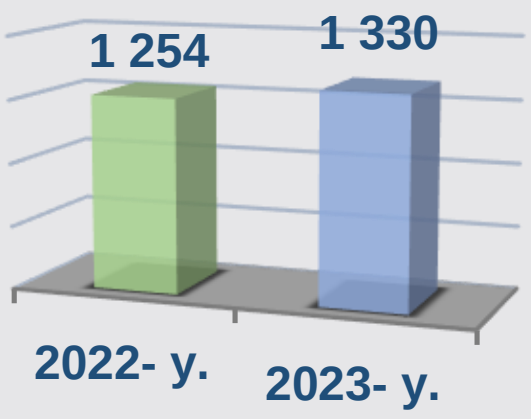

Oilaviy korxonalar

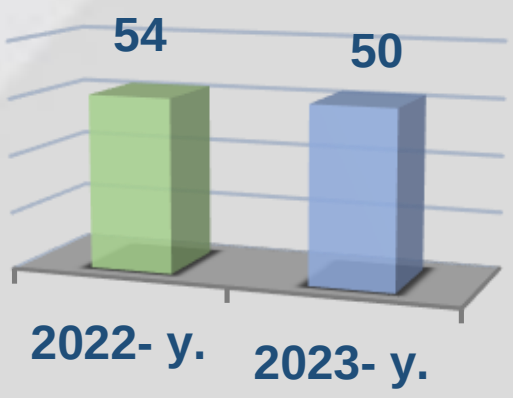

Faoliyat ko‘rsatayotgan xorijiy kapital ishtirokidagi korxonalar soni

O‘tgan yilga nisbatan **35,7 %** ga oshdi

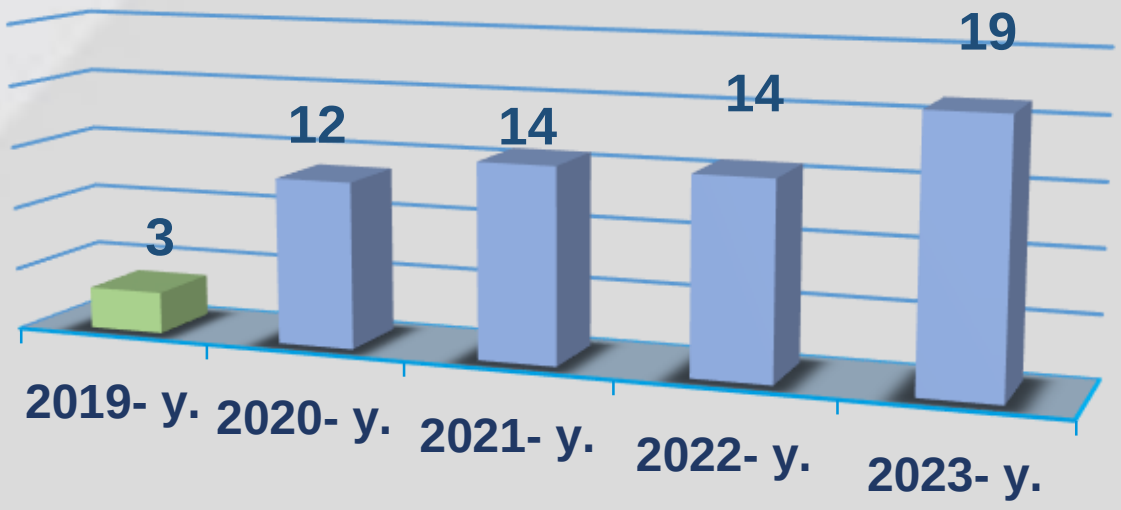

Xususiy korxonalar

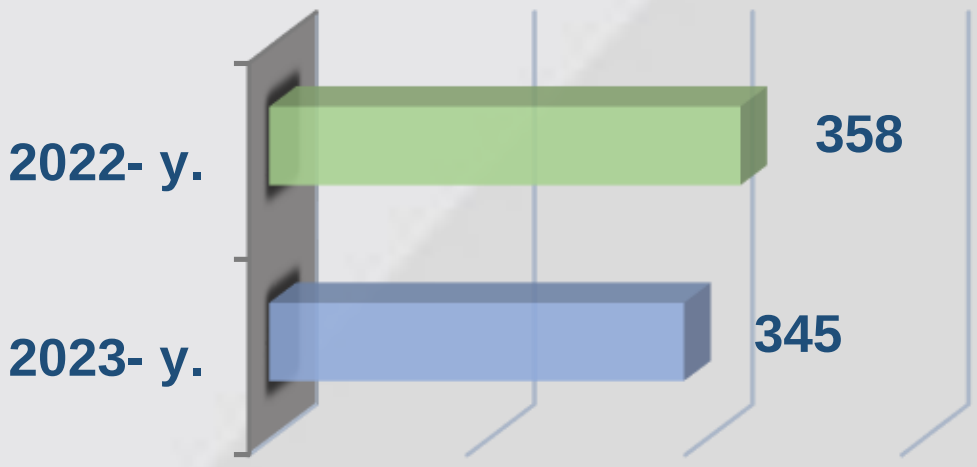

3,6 % ga kamaydi

Savdo sohasida faoliyat ko‘rsatayotgan korxona va tashkilotlar soni

(1- fevral holatiga ko‘ra, birlikda)

Jami faoliyat ko‘rsatayotgan korxona va tashkilotlarning umumiy soni o‘tgan yilning shu davriga nisbatan **8,4 %** ***ga oshdi***

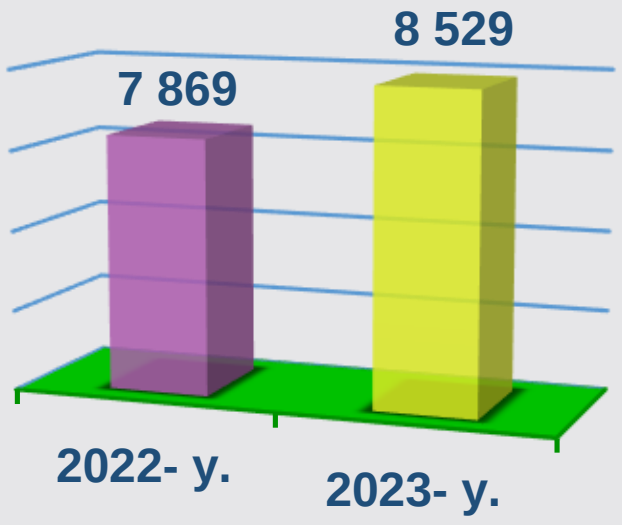

Kichik tadbirkorlik subyektlari soni

8,4 % *ga oshdi*

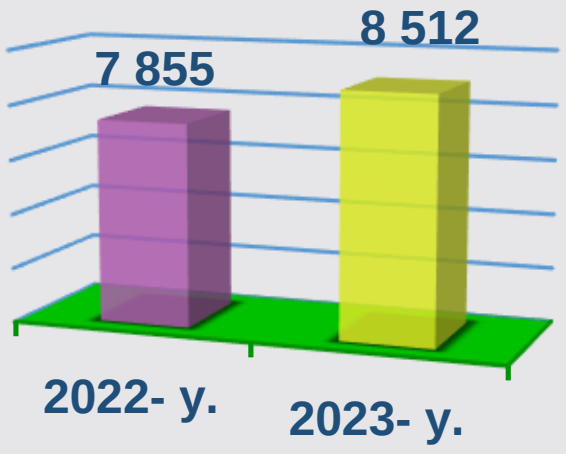

Mikrofirmalar

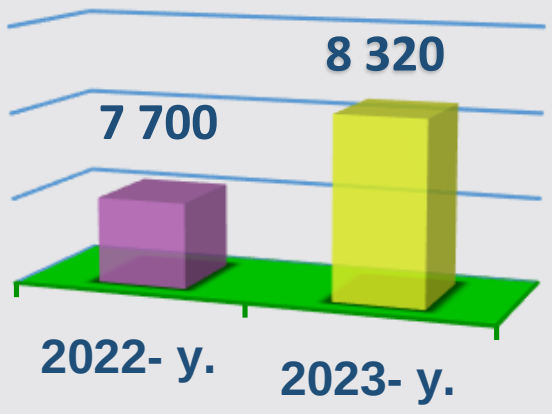

Kichik korxonalar

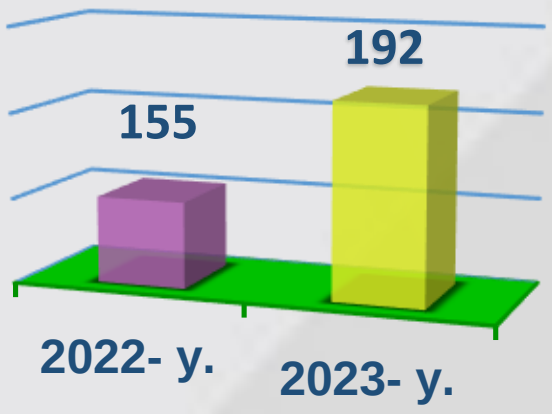

Mas’uliyati cheklangan jamiyatlar

14,0 % *ga oshdi*

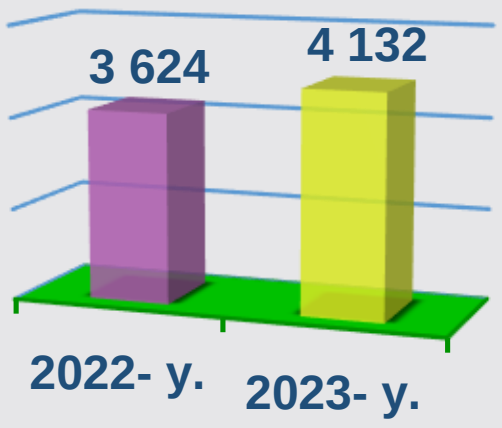

Oilaviy korxonalar

2,7 % *ga oshdi*

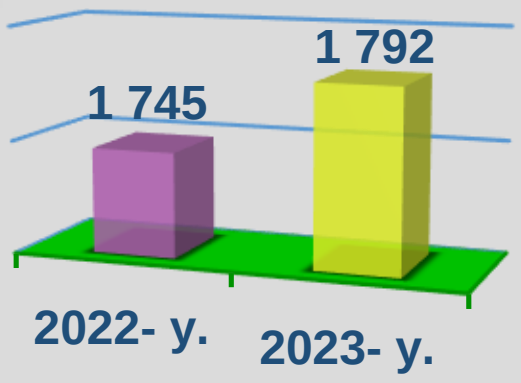

Faoliyat ko‘rsatayotgan xorijiy kapital ishtirokidagi korxonalar soni

O‘tgan yilga nisbatan **51,9 %** *ga oshdi*

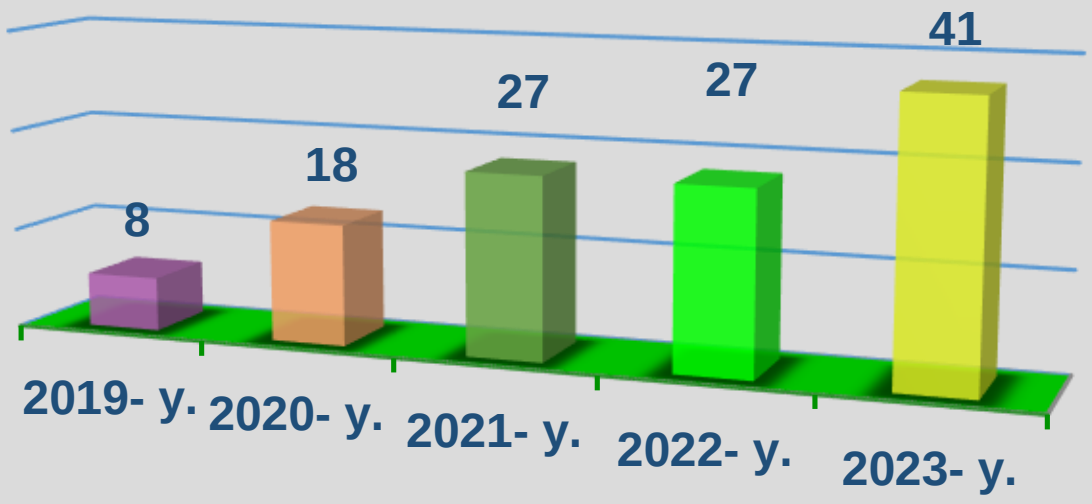

Xususiy korxonalar

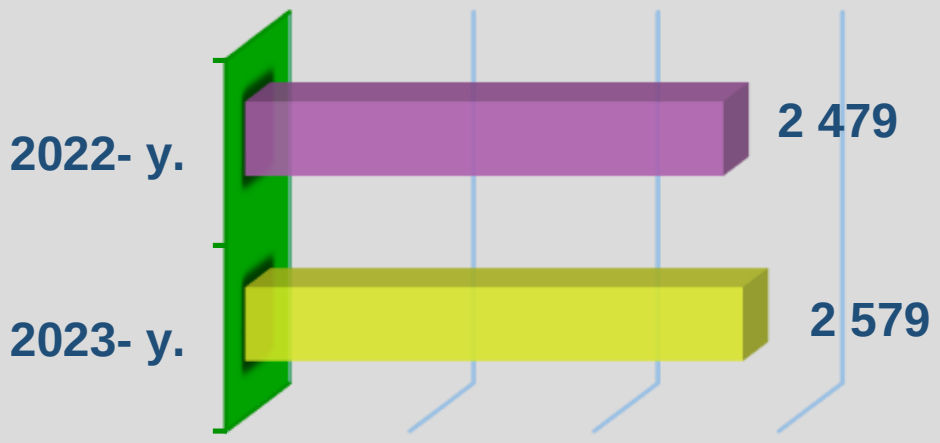

4,0 % *ga oshdi*

Tashish va saqlash sohasida faoliyat ko‘rsatayotgan korxona va tashkilotlar soni

(1- fevral holatiga ko‘ra, birlikda)

Jami faoliyat ko‘rsatayotgan korxona va tashkilotlarning umumiy soni o‘tgan yilning shu davriga nisbatan
10,9 % ga oshdi

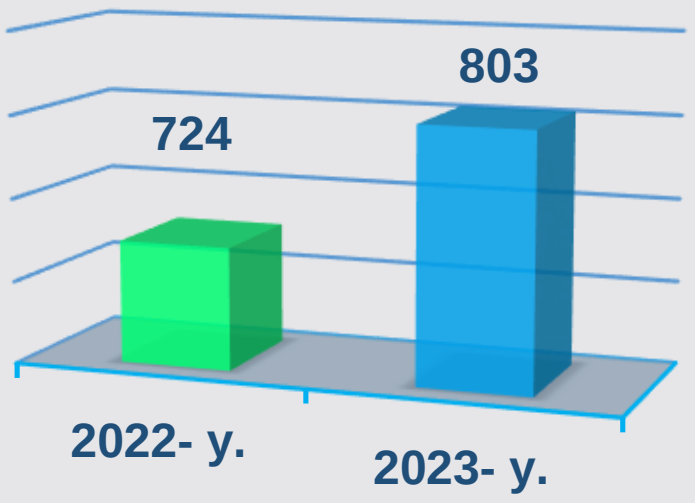

Kichik tadbirkorlik subyektlari soni

10,9 % ga oshdi

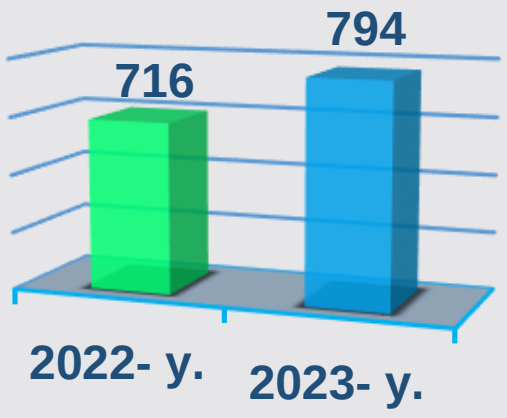

Mikrofirmalar

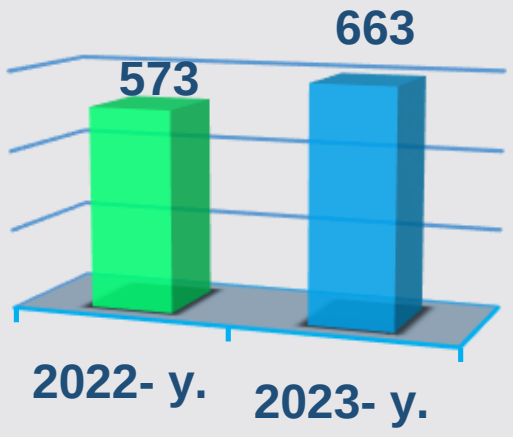

Kichik korxonalar

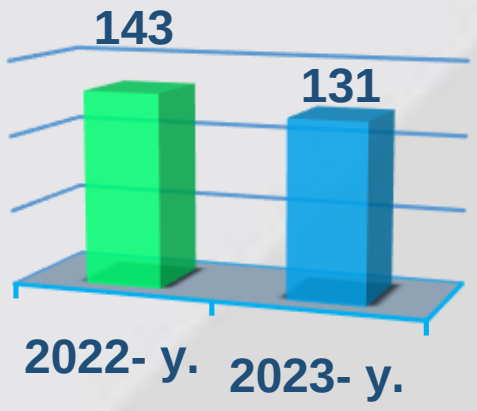

Mas’uliyati cheklangan jamiyatlar

10,9 % ga oshdi

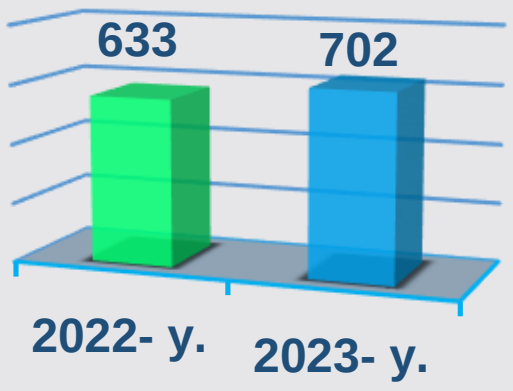

Oilaviy korxonalar

2,9 % ga kamaydi

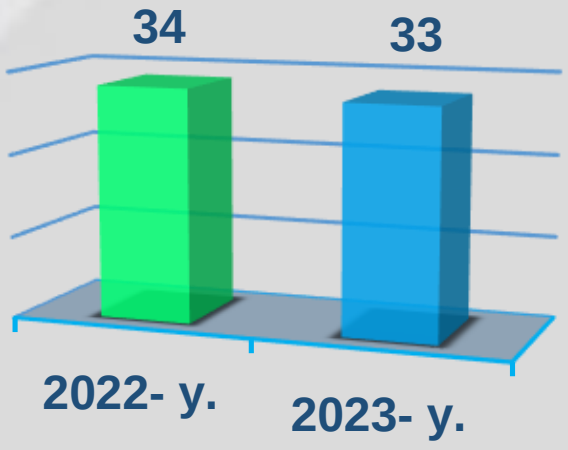

Faoliyat ko‘rsatayotgan xorijiy kapital ishtirokidagi korxonalar soni

O‘tgan yilga nisbatan 50 % ga oshdi

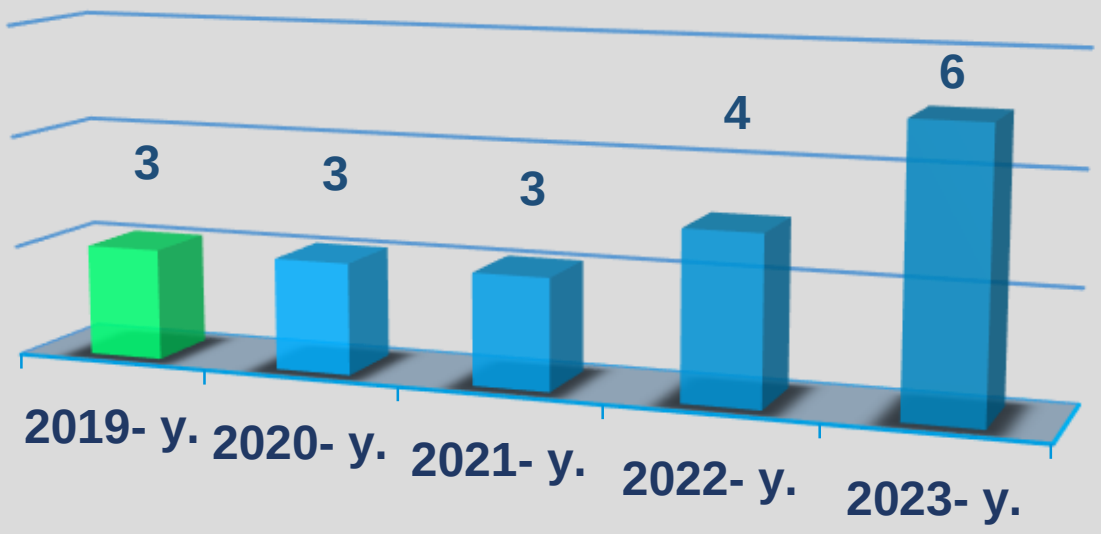

Xususiy korxonalar

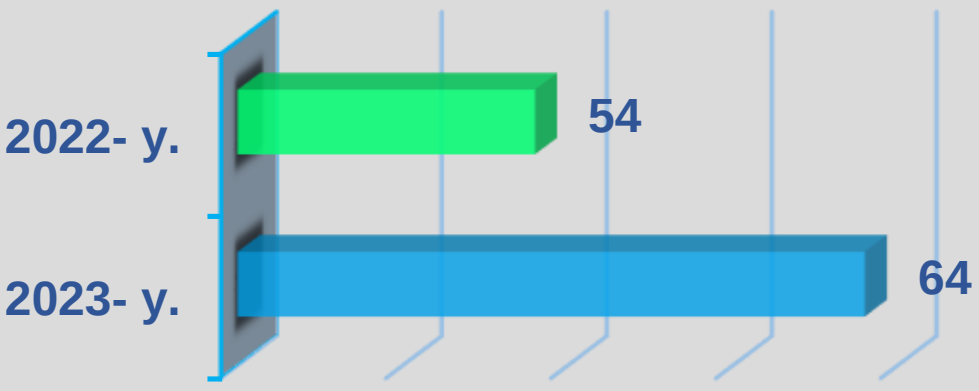

18,5 % ga oshdi

Yashash va ovqatlanish bo‘yicha xizmatlar sohasida faoliyat ko‘rsatayotgan korxona va tashkilotlar soni

(1- fevral holatiga ko‘ra, birlikda)

Jami faoliyat ko‘rsatayotgan korxona va tashkilotlarning umumiy soni o‘tgan yilning shu davriga nisbatan **5,8 %** *ga oshdi*

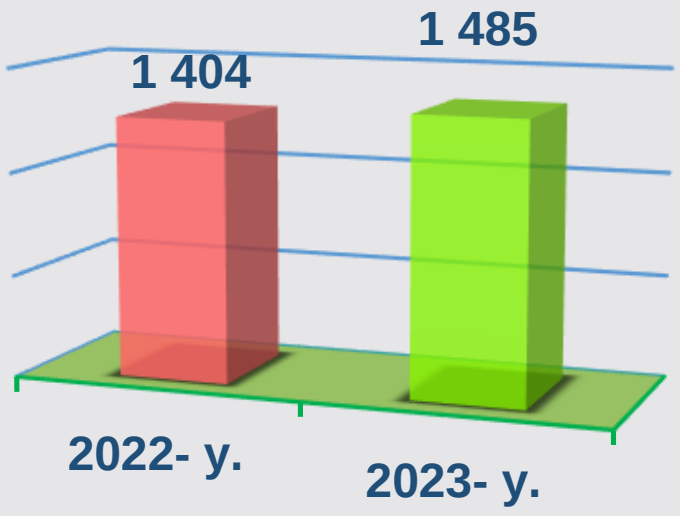

Kichik tadbirkorlik subyektlari soni

5,8 % *ga oshdi*

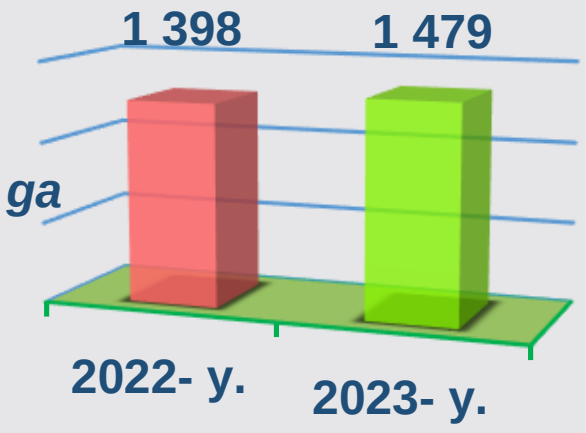

Mikrofirmalar

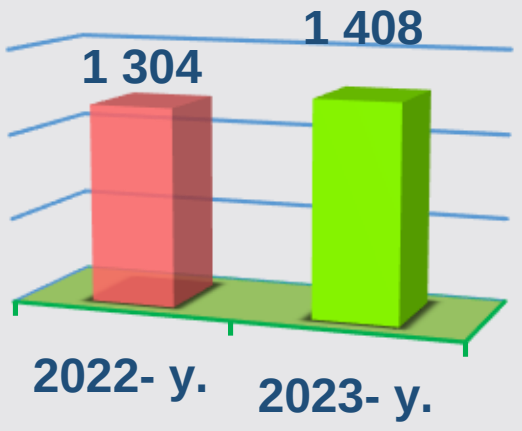

Kichik korxonalar

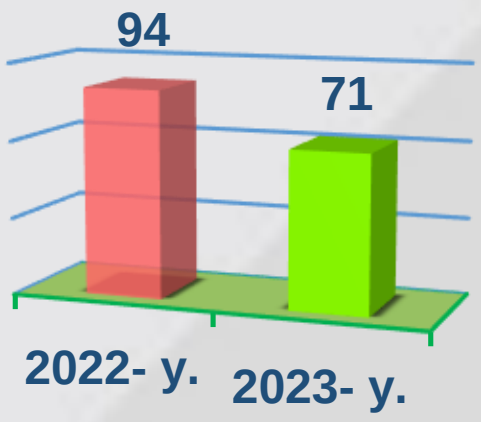

Mas’uliyati cheklangan jamiyatlar

15,9 % *ga oshdi*

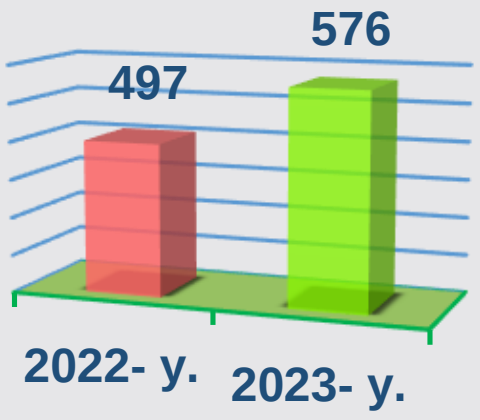

Oilaviy korxonalar

4,4 % *ga kamaydi*

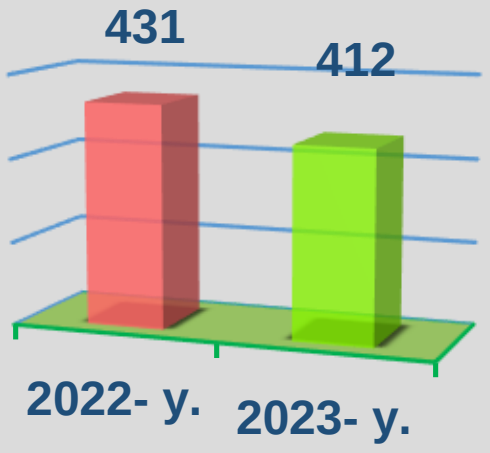

Faoliyat ko‘rsatayotgan xorijiy kapital ishtirokidagi korxonalar soni

O‘tgan yilga nisbatan **25 %** *ga kamaydi*

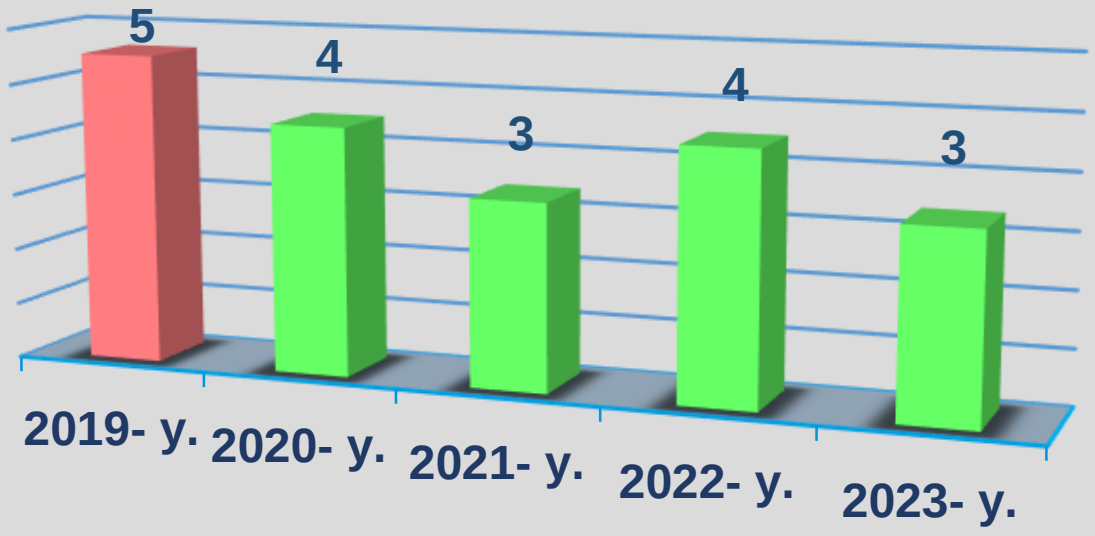

Xususiy korxonalar



4,5 % *ga oshdi*

Axborot va aloqa sohasida faoliyat ko‘rsatayotgan korxona va tashkilotlar soni

(1- fevral holatiga ko‘ra, birlikda)

*Jami faoliyat ko‘rsatayotgan korxona va tashkilotlarning umumiy soni o‘tgan yilning shu davriga nisbatan **22,8 %** ga oshdi*

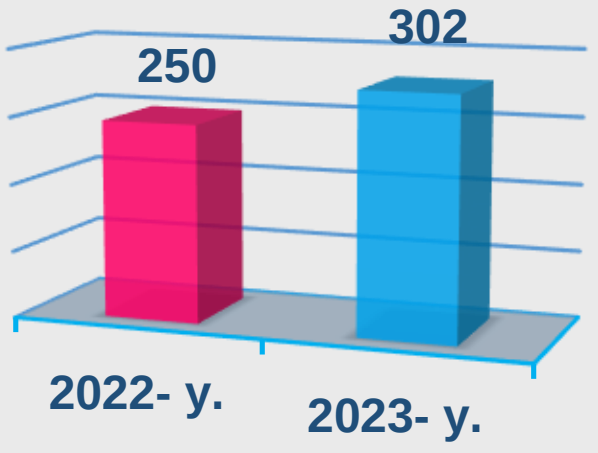

Kichik tadbirkorlik subyektlari soni

22,5 % ga oshdi

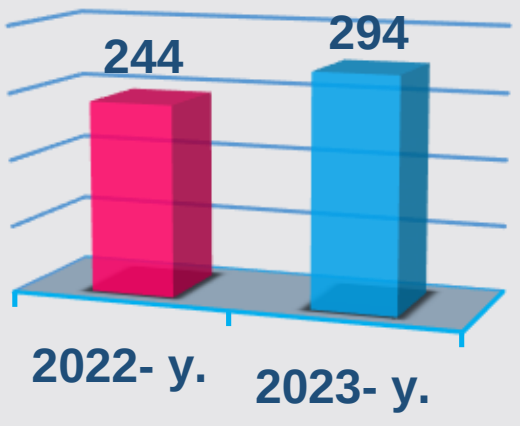

Mikrofirmalar

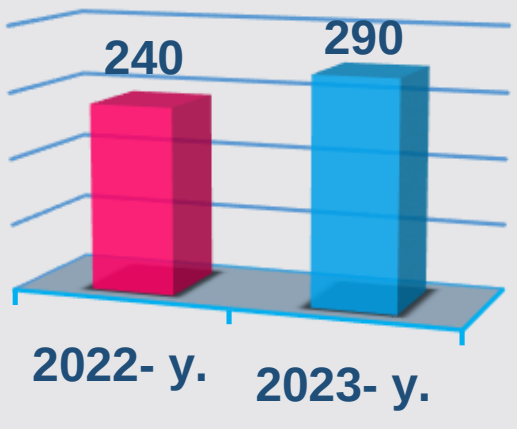

Kichik korxonalar

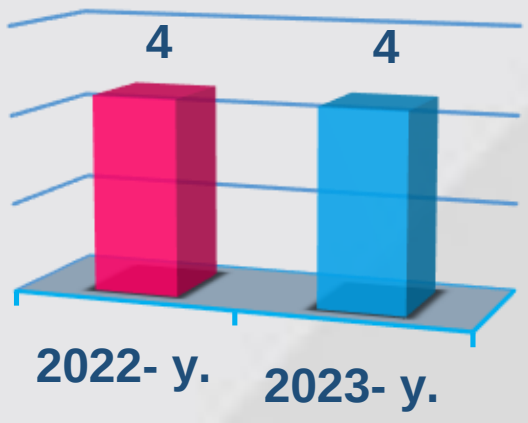

Mas’uliyati cheklangan jamiyatlar

22,7 % ga oshdi

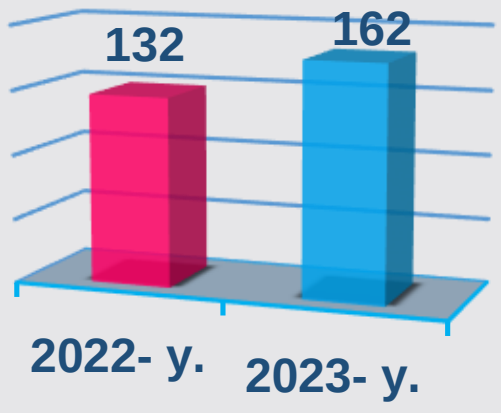

Oilaviy korxonalar

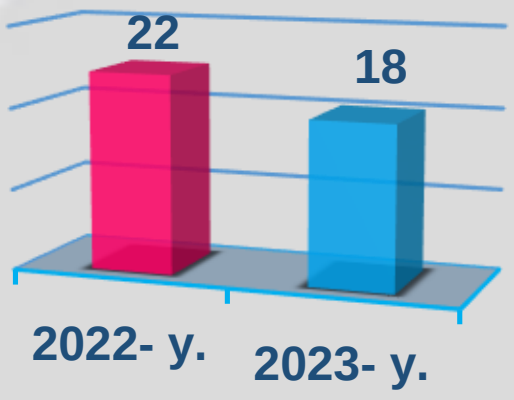

Faoliyat ko‘rsatayotgan xorijiy kapital ishtirokidagi korxonalar soni

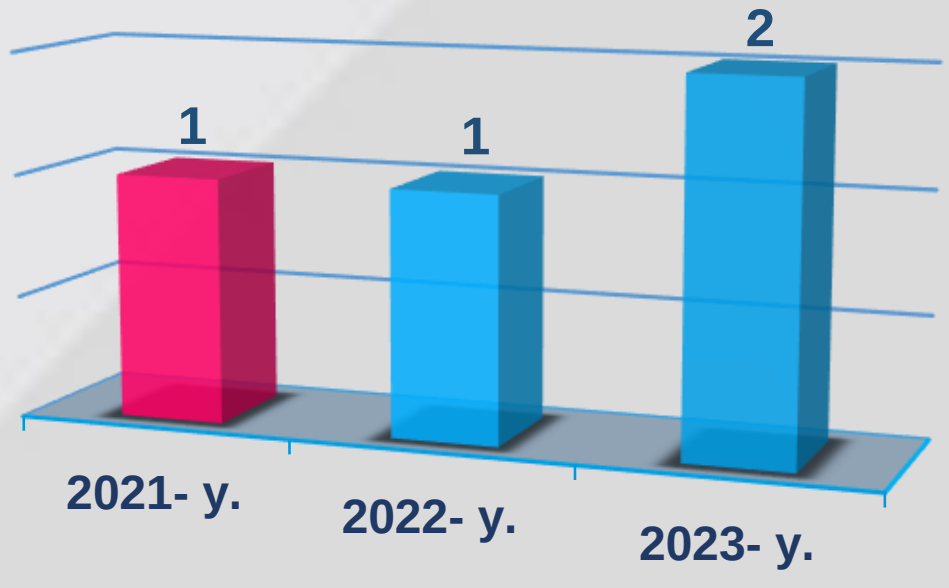

Xususiy korxonalar

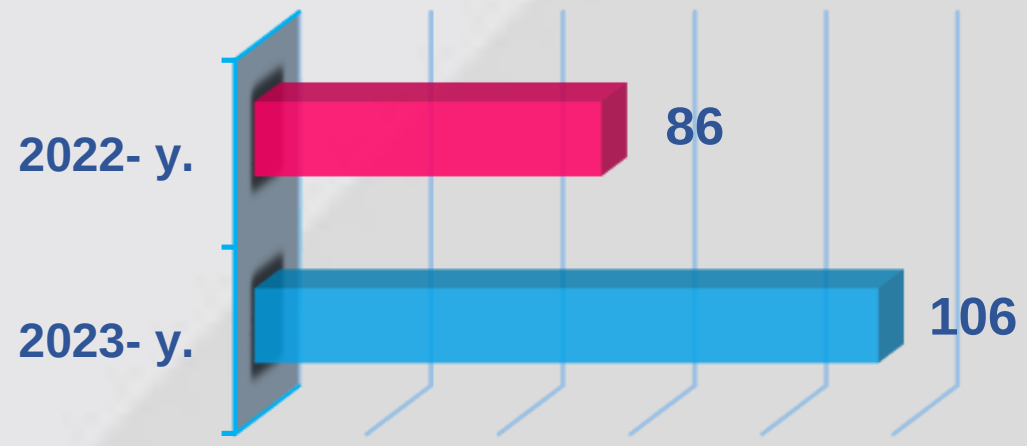

23,3 % ga oshdi

Sog‘liqni saqlash va ijtimoiy xizmatlar sohasida faoliyat ko‘rsatayotgan korxona va tashkilotlar soni

(1- fevral holatiga ko‘ra, birlikda)

Jami faoliyat ko‘rsatayotgan korxona va tashkilotlarning umumiy soni o‘tgan yilning shu davriga nisbatan ***7,7 %*** *ga oshdi*

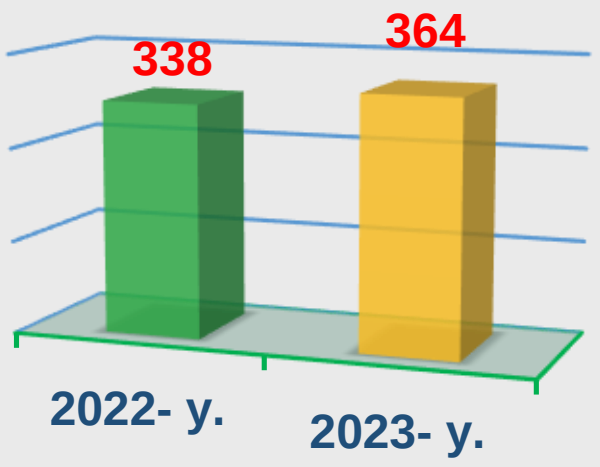

Kichik tadbirkorlik subyektlari soni

8,6 % *ga oshdi*

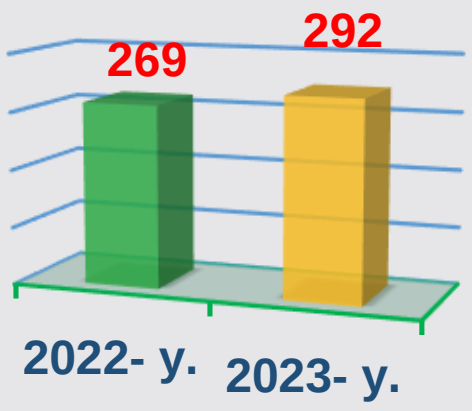

Mikrofirmalar

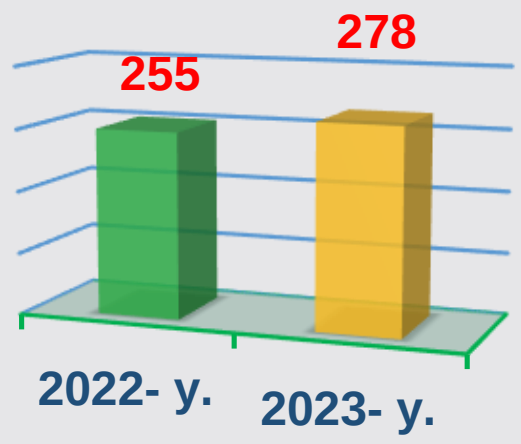

Kichik korxonalar

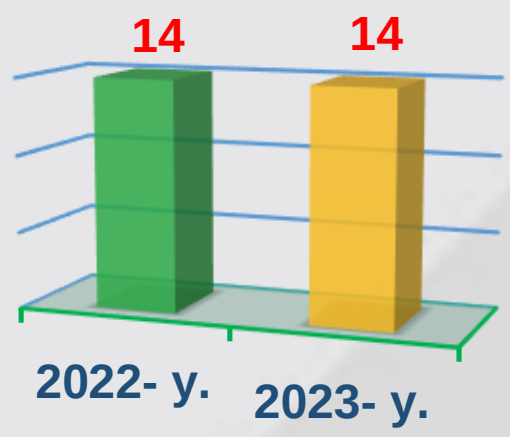

Mas’uliyati cheklangan jamiyatlar

16,9 % *ga oshdi*

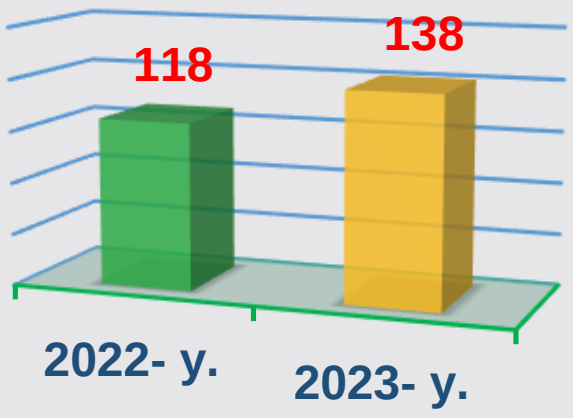

Oilaviy korxonalar

7,1 % *ga oshdi*

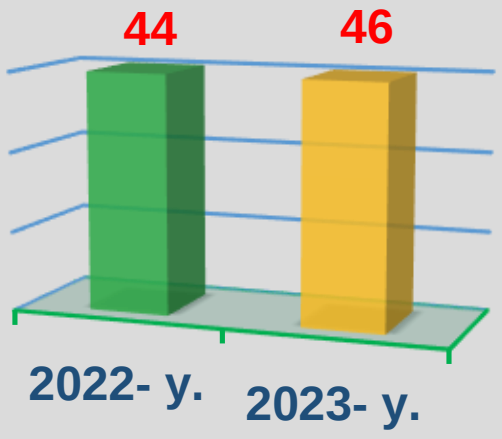

Faoliyat ko‘rsatayotgan xorijiy kapital ishtirokidagi korxonalar soni

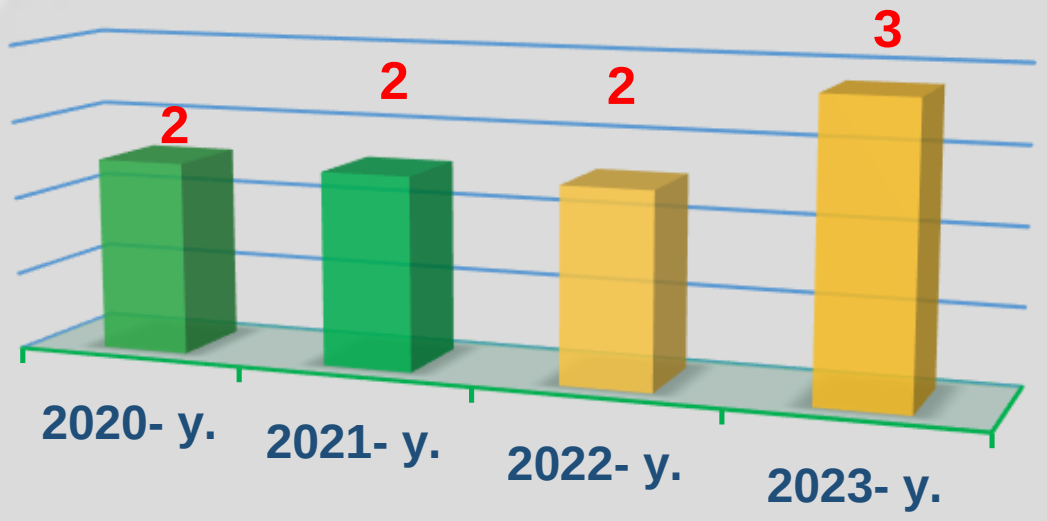

Xususiy korxonalar



1,9 % *ga oshdi*

Kichik tadbirkorlik subyektlari soni

(2023- yilning 1- fevral holatiga ko‘ra, birlikda)

Ro‘yxatdan o‘tgan	Faoliyat ko‘rsatayotgan	2022- yilning yanvar oyida yangi tashkil etilgan
24 164	22 247	271

Faoliyat ko‘rsatayotgan kichik korxona va mikrofirmalar soni

(iqtisodiy faoliyat turlari bo‘yicha 1- fevral holatiga ko‘ra, birlikda)

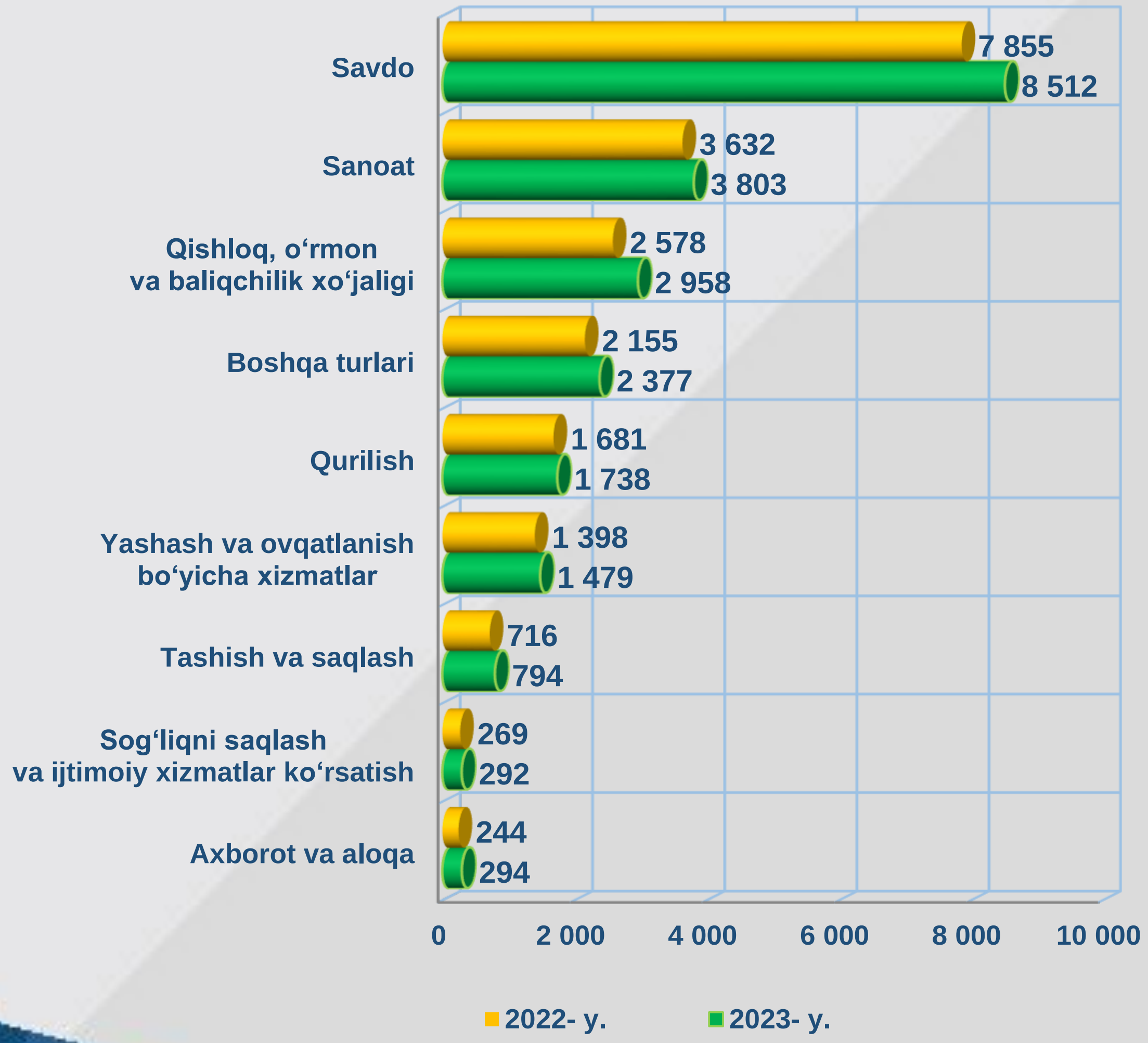

Oilaviy korxonalar soni

(1- fevral holatiga ko‘ra, birlikda)

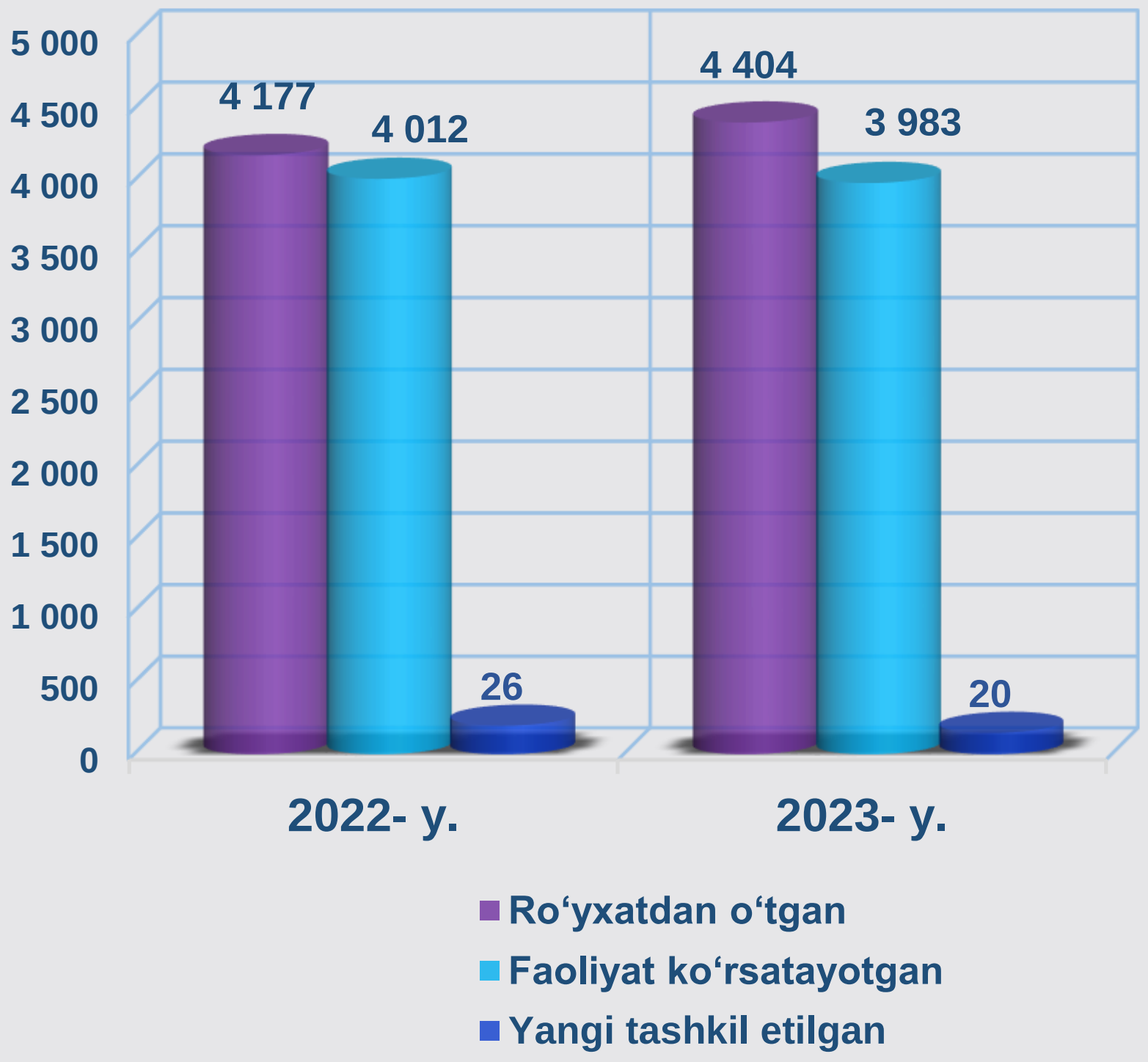

Tashkiliy - huquqiy shakli bo‘yicha ro‘yxatdan o‘tgan oilaviy korxonalar soni 2023- yilning 1- fevral holatiga ko‘ra 4 404 tani tashkil etib, bu ko‘rsatkich o‘tgan yilning shu davriga nisbatan 227 taga yoki 5,4 % ga oshganligini ko‘rish mumkin.

Faoliyat ko‘rsatayotgan oilaviy korxonalar soni 3 983 tani tashkil etib, bu ko‘rsatkich o‘tgan yilning shu davriga nisbatan 29 taga yoki 0,7 % ga kamayganligini ko‘rish mumkin.

2023- yilning yanvar oyida yangi tashkil etilgan oilaviy korxonalar soni 20 tani tashkil etib, bu ko‘rsatkich o‘tgan yilning shu davriga nisbatan 6 taga yoki 23,1 % ga kamayganligini ko‘rish mumkin.

Mas’uliyati cheklangan jamiyatlar soni

(1- fevral holatiga ko‘ra, birlikda)

Tashkiliy - huquqiy shakli bo‘yicha ro‘yxatdan o‘tgan mas’uliyati cheklangan jamiyatlar soni 2023- yilning 1- fevral holatiga ko‘ra 13 187 tani tashkil etib, bu ko‘rsatkich o‘tgan yilning shu davriga nisbatan 1 897 taga yoki 16,8 % ga oshganligini ko‘rish mumkin.

Faoliyat ko‘rsatayotgan mas’uliyati cheklangan jamiyatlar soni 12 336 tani tashkil etib, bu ko‘rsatkich o‘tgan yilning shu davriga nisbatan 1 408 taga yoki 12,9 % ga oshganligini ko‘rish mumkin.

2023- yilning yanvar oyida yangi tashkil etilgan mas’uliyati cheklangan jamiyatlar soni 204 tani tashkil etib, bu ko‘rsatkich o‘tgan yilning shu davriga nisbatan 56 taga yoki 21,5 % ga kamayganligini ko‘rish mumkin.

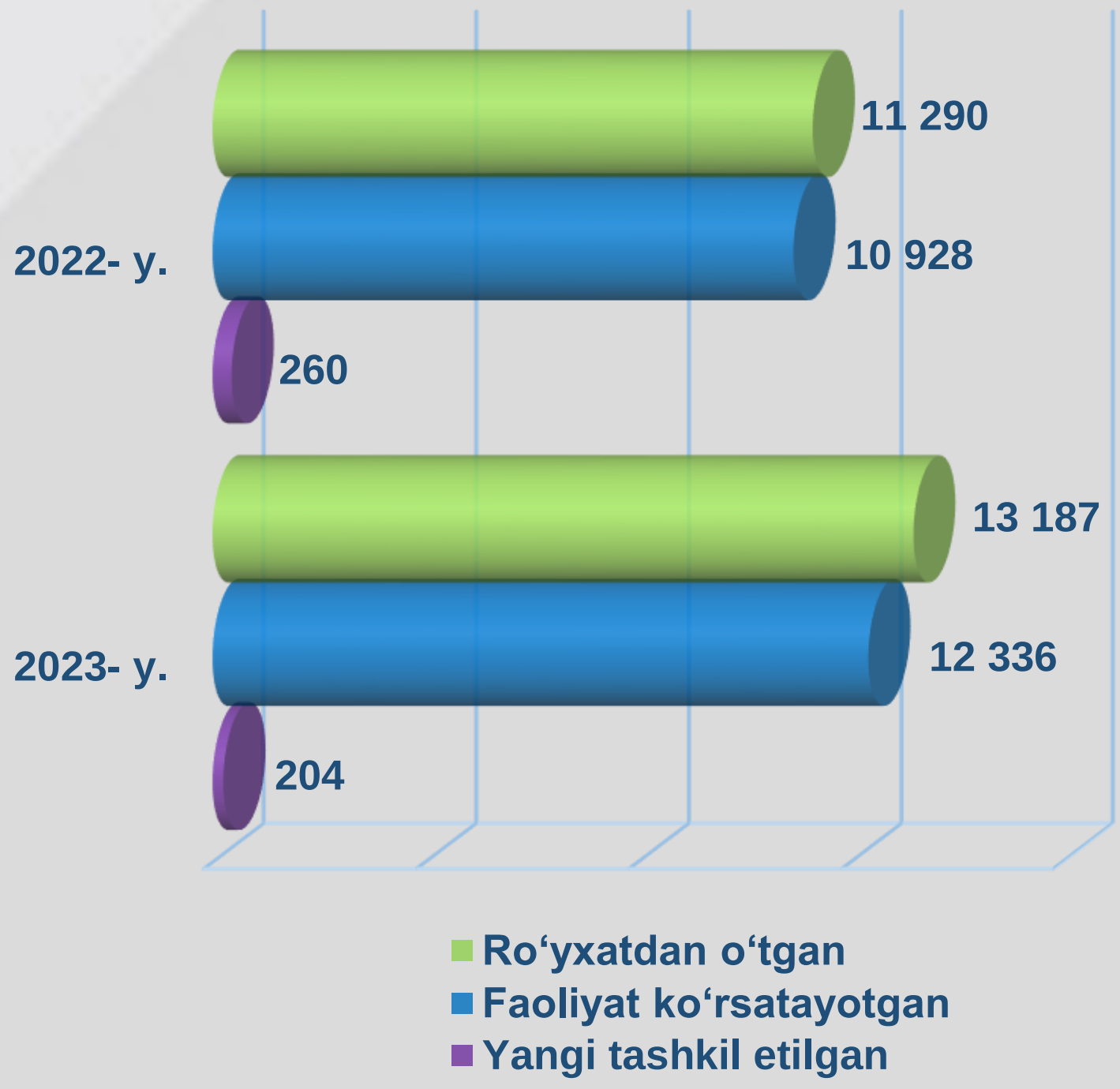

Xususiy korxonalar soni

(1- fevral holatiga ko‘ra, birlikda)

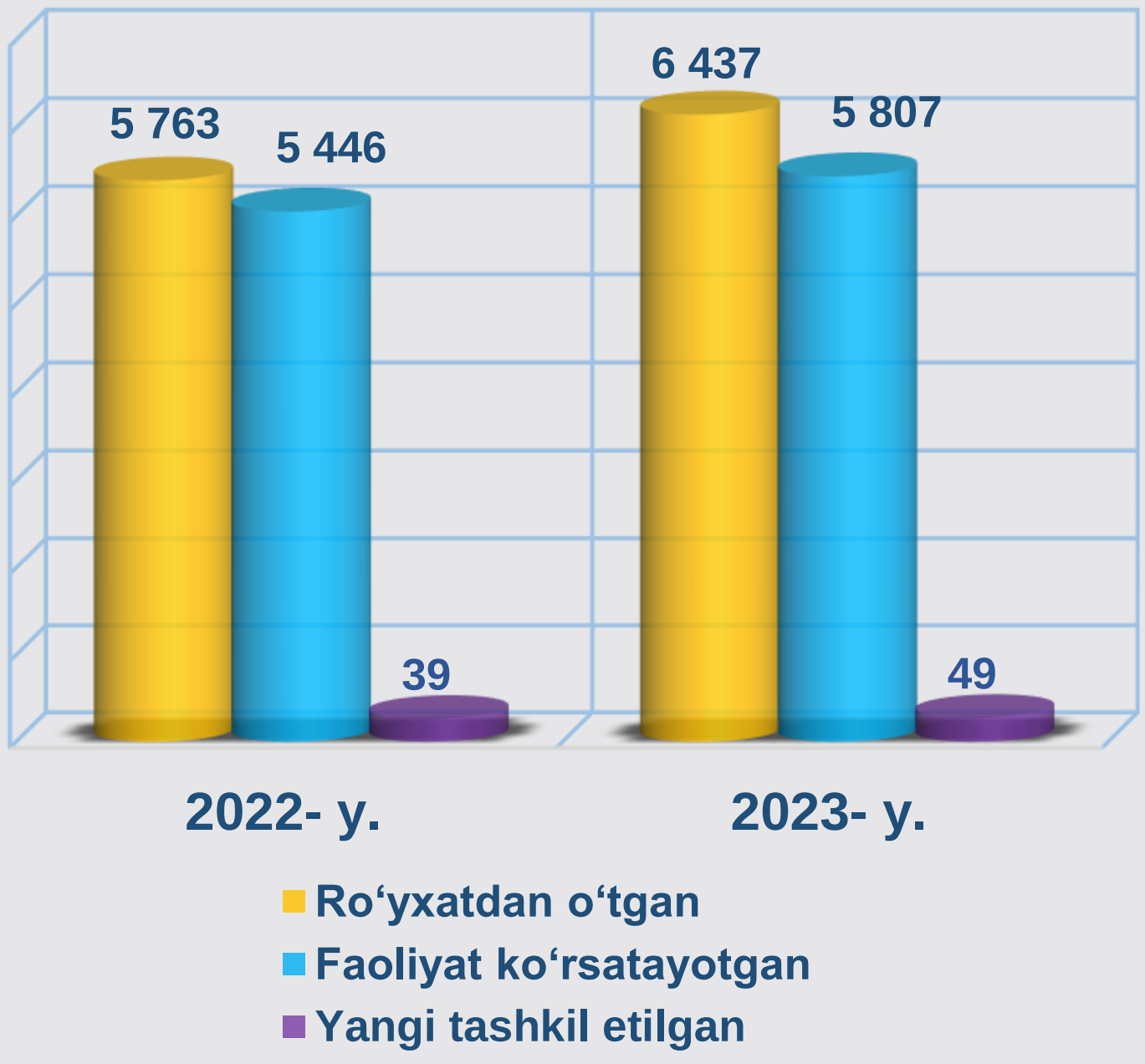

Tashkiliy – huquqiy shakli bo‘yicha ro‘yxatdan o‘tgan xususiy korxonalar soni 2023- yilning 1- fevral holatiga ko‘ra 6 437 tani tashkil etib, bu ko‘rsatkich o‘tgan yilning shu davriga nisbatan 674 taga yoki 11,7 % ga oshganligini ko‘rish mumkin.

Faoliyat ko‘rsatayotgan xususiy korxonalar soni 5 807 tani tashkil etib, bu ko‘rsatkich o‘tgan yilning shu dav-riga nisbatan 361 taga yoki 6,6 % ga oshganligini ko‘rish mumkin.

2023- yilning yanvar oyida yangi tashkil etilgan xususiy korxonalar soni 49 tani tashkil etib, bu ko‘rsatkich o‘tgan yilning shu davriga nisbatan 10 taga yoki 25,6 % ga oshganligini ko‘rish mumkin.

Xorijiy kapital ishtirokidagi korxona va tashkilotlar soni

(2023- yilning 1- fevral holatiga ko‘ra, birlikda)

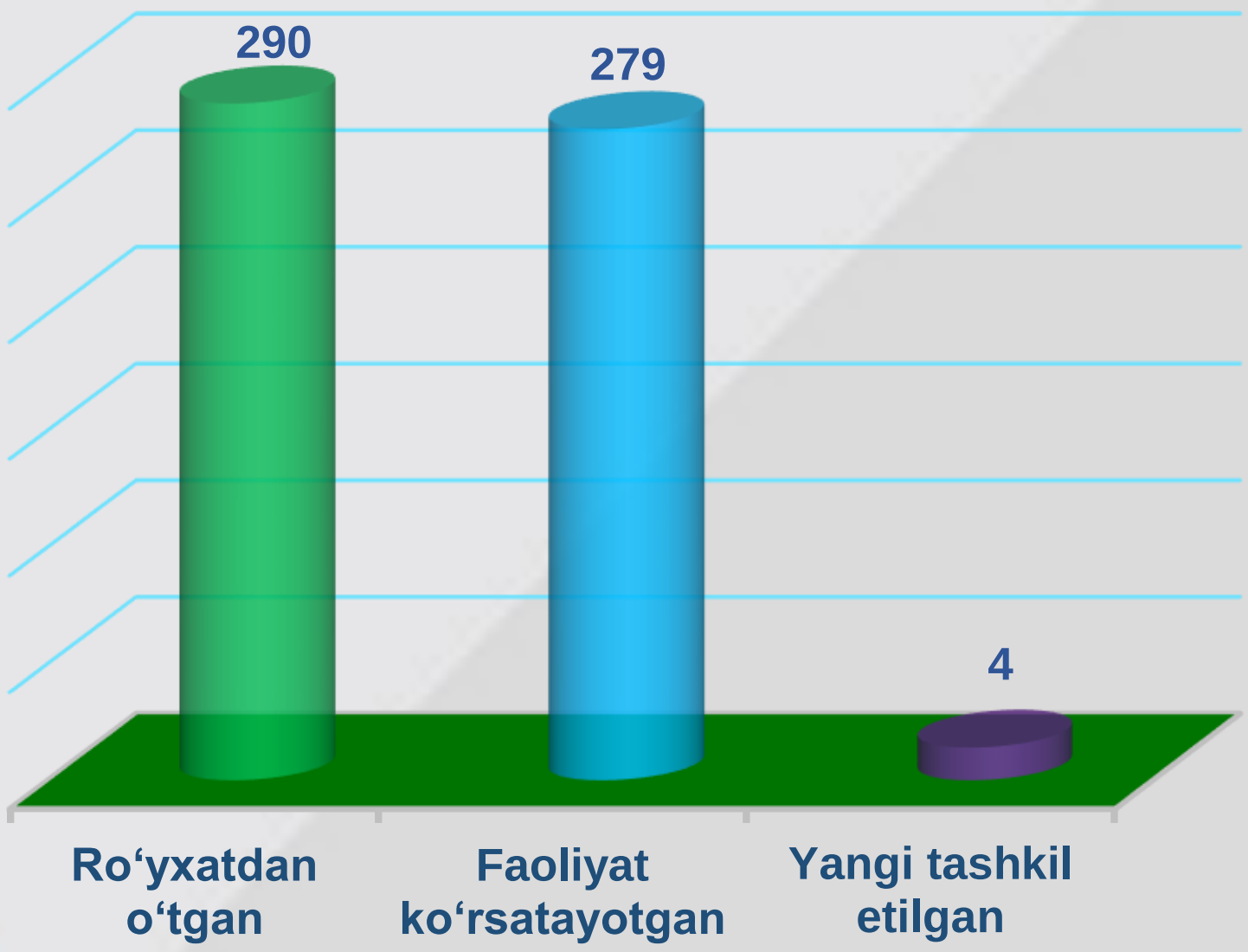

Ro‘yxatdan o‘tgan xorijiy kapital ishtirokidagi korxona va tashkilotlar soni 2023-yilning 1- fevral holatiga ko‘ra 290 tani tashkil etib, ulardan 279 tasi yoki 96,2 foizi faoliyat ko‘rsatmoqda.

2023-yilning yanvar oyida yangi tashkil etilgan xorijiy kapital ishtirokidagi korxona va tashkilotlar soni 4 tani tashkil etib, bu ko‘rsatkich o‘tgan yilning shu davriga nisbatan 3 taga yoki 4 barovarga oshganligini ko‘rish mumkin.

Shahar va tumanlar kesimida jami xorijiy kapital ishtirokidagi korxonalarning qo‘shma korxona va xorijiy korxonalarga taqsimlanishi

(2023- yilning 1- fevral holatiga ko‘ra, %)

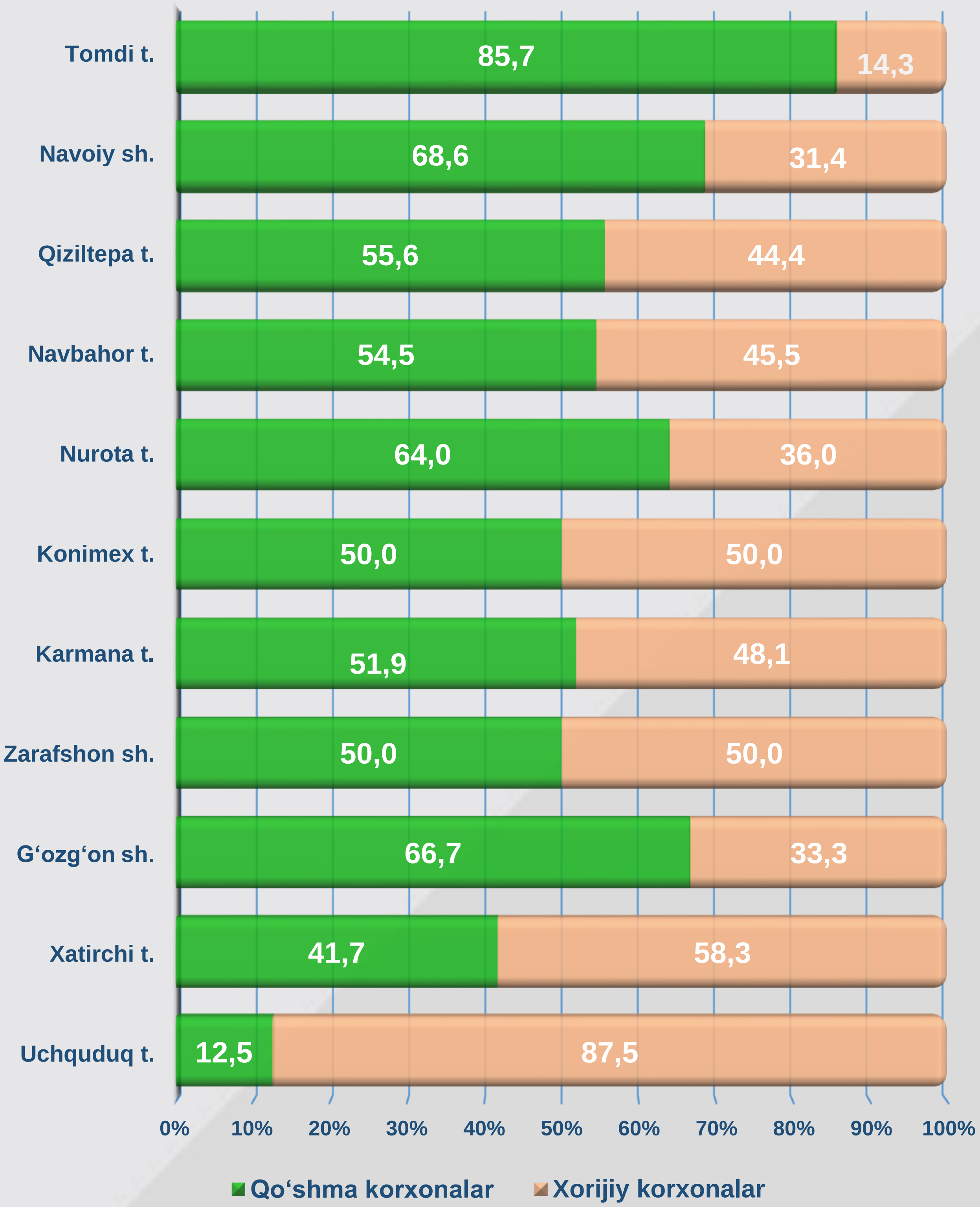

Faoliyat ko'rsatayotgan xorijiy kapital ishtirokidagi korxonalar soni

(iqtisodiy faoliyat turlari bo'yicha 1- fevral holatiga ko'ra, birlikda)

	2019- yil	2020- yil	2021- yil	2022- yil	2023- yil
Jami	**120**	**215**	**240**	**238**	**279**
shu jumladan:					
Qishloq, o'rmon va baliqchilik xo'jaligi	18	32	29	29	32
Sanoat	71	130	146	139	148
Qurilish	3	12	14	14	19
Savdo	8	18	27	27	41
Tashish va saqlash	3	3	3	4	6
Yashash va ovqatlanish bo'yicha xizmatlar	5	4	3	4	3
Axborot va aloqa	1	1	1	1	2
Sog'liqni saqlash va ijtimoiy xizmatlar ko'rsatish	-	2	2	2	3
Boshqa turlari	11	13	15	18	25

Shahar va tumanlar kesimida xorijiy kapital ishtirokidagi faoliyat ko'rsatayotgan korxonalar soni

(2023- yil 1- fevral holatiga ko'ra, birlikda)

	Jami	*Shundan:*	
		Qo'shma korxonalar	Xorijiy korxonalar
Navoiy viloyati	**279**	**161**	**118**
Navoiy shahri	**86**	59	27
Zarafshon shahri	**18**	9	9
G'ozg'on shahri	**3**	2	1
Konimex tumani	**10**	5	5
Qiziltepa tumani	**18**	10	8
Navbahor tumani	**11**	6	5
Karmana tumani	**81**	42	39
Nurota tumani	**25**	16	9
Tomdi tumani	**7**	6	1
Uchquduq tumani	**8**	1	7
Xatirchi tumani	**12**	5	7

Shahar va tumanlar kesimida faoliyat ko'rsatayotgan korxona va tashkilotlar soni

(1- fevral holatiga ko'ra, birlikda)

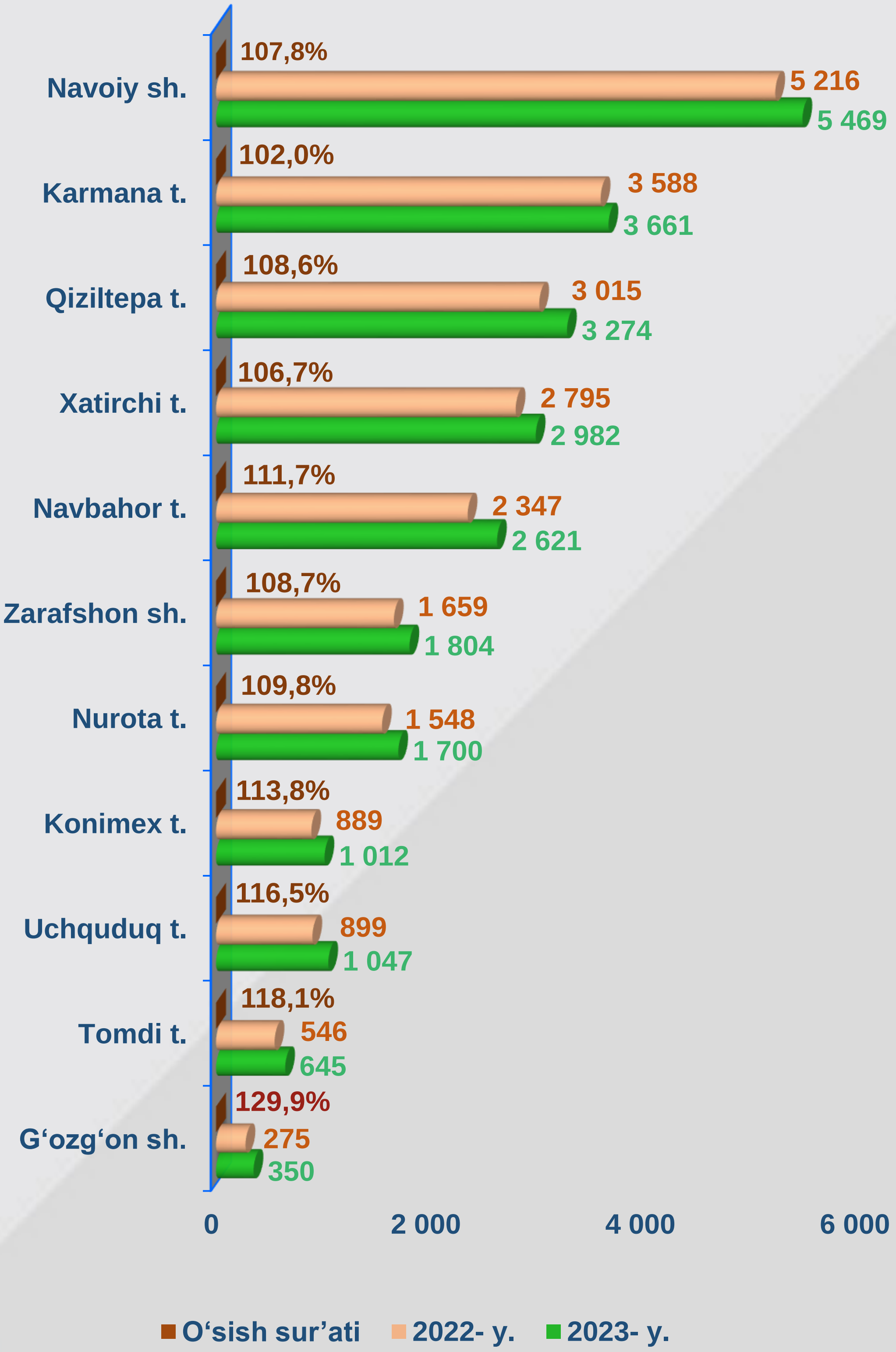

Ro‘yxatdan o‘tgan korxona va tashkilotlarning shahar va tumanlar bo‘yicha soni

(2023- yilning 1- fevral holatiga ko‘ra, birlikda)

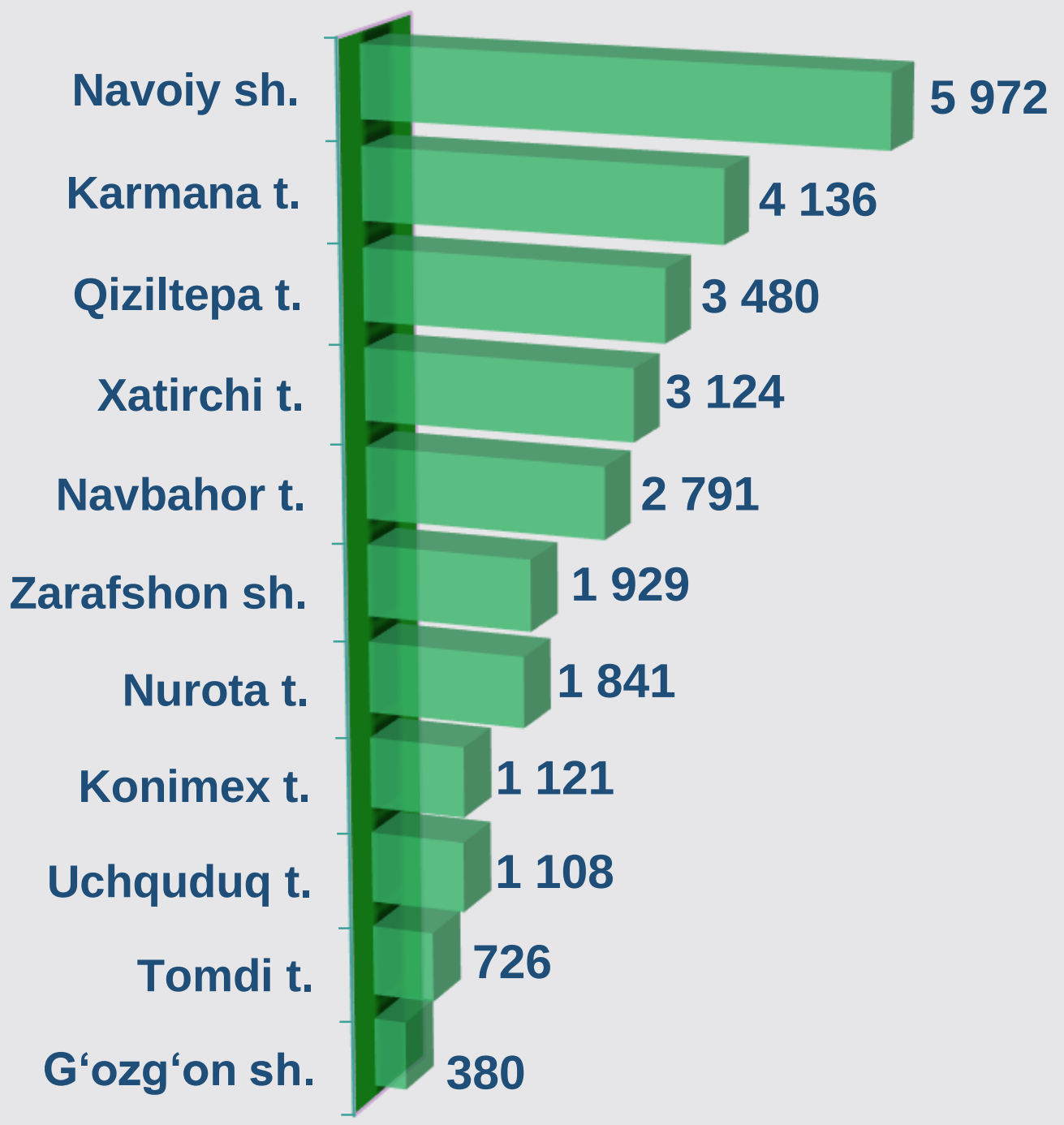

2023- yilning 1- fevral holatiga ko‘ra, ro‘yxatdan o‘tgan korxona va tashkilotlar shahar va tumanlar kesimida taqsimlanganda ularning ulushi Navoiy (22,5 %), Zarafshon (7,3 %) va G‘ozg‘on (1,4%) shaharlari, Karmana (15,5 %), Qiziltepa (13,1 %), Xatirchi (11,7 %), Navbahor (10,5 %), Nurota (6,9 %), Konimex (4,2 %), Uchquduq (4,2 %), Tomdi (2,7 %) tumanlari hissalariga to‘g‘ri keladi.

Yangi tashkil etilgan korxona va tashkilotlarning shahar va tumanlar bo‘yicha soni

(2023- yilning yanvar oyida, birlikda)

2023- yilning yanvar oyida yangi tashkil etilgan korxona va tashkilotlar shahar va tumanlar kesimida taqsimlanganda, ularning ulushi Navoiy (20,9 %), Zarafshon (8,7 %) va G‘ozg‘on (0,7%) shaharlari, Qiziltepa (11,2 %), Xatirchi (9,4 %), Karmana (18,1 %), Navbahor (11,2 %), Uchquduq (11,2 %), Nurota (3,6 %), Konimex (2,2 %), Tomdi (2,9 %) tumanlari hissasiga to‘g‘ri keladi.

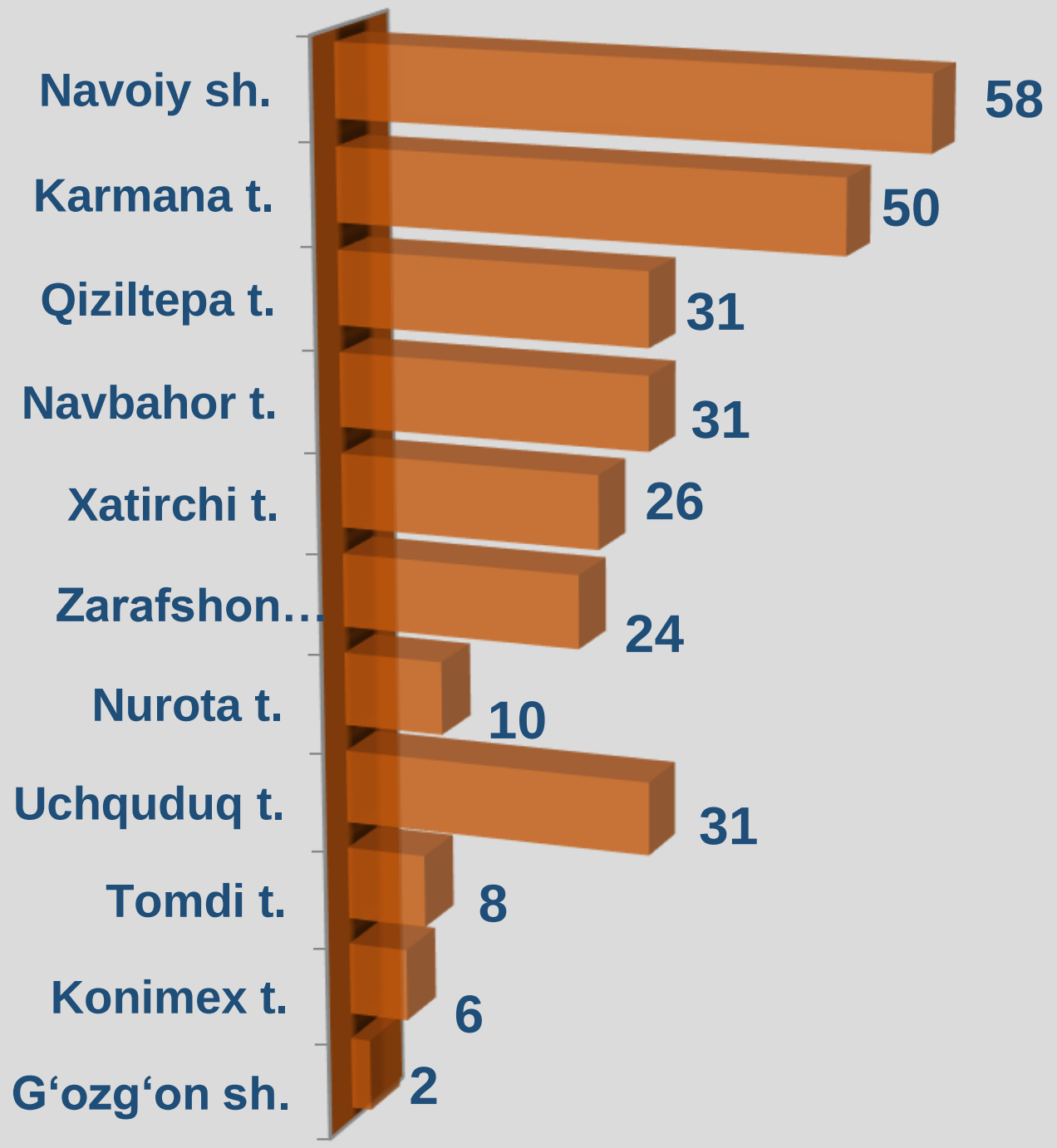

Statistik ko‘rsatkichlarga izohlar

Korxonalar va tashkilotlarning yagona davlat registri - real vaqt rejimida yangilab boriladigan ma’lumotlardan iborat bo’lgan axborot-ma’lumotnoma tusidagi avtomatlashtirilgan tizim hisoblanib, yagona klassifikatsiyalar tizimi asosida korxonalar va tashkilotlarning davlat hisobini va ularni identifikatsiyalashtirishni ta’minlaydi.

Ro‘yxatga olingan korxona va tashkilotlar - ro‘yxatdan o‘tkazish organlari tomonidan belgilangan tartibda davlat ro‘yxatidan o‘tkazilgan hamda yuridik shaxslarning davlat reestrida mavjud bo‘lgan yuridik shaxslar (faoliyati tugatilgan yuridik shaxslardan tashqari).

Faoliyat ko‘rsatayotgan korxona va tashkilotlar - ro‘yxatdan o‘tkazish organlari tomonidan belgilangan tartibda davlat ro‘yxatidan o‘tkazilgan hamda davlat statistika organlariga moliya-xo‘jalik faoliyatini amalga oshirmayotganligi yoki tugatish jarayonida ekanligi to‘g‘risidagi ma’lumot kelib tushmagan yuridik shaxslar.

Yangi tashkil etilgan korxona va tashkilotlar - ro‘yxatdan o‘tkazish organlari tomonidan belgilangan tartibda yuridik shaxslarning davlat reestriga yangidan kiritilgan yuridik shaxslar.

Kichik korxona va mikrofirmalar - O‘zbekiston Respublikasi Vazirlar Mahkamasining 2016- yil 24- avgustdagi “Iqtisodiy faoliyat turlarini tasniflashning xalqaro tizimiga o‘tish chora - tadbirlari to‘g‘risida”gi 275- son qarorining 1- ilovasiga muvofiq kichik tadbirkorlik subyektlariga ajratiladi.

Navoiy viloyati Statistik
registrlarni yuritish bo‘limi
тel.: 79-223-62-47